

Resolute

Mine Gold. Create Value.

Annual General Meeting 2017 | Presentation to Shareholders Perth, Western Australia, Tuesday, 28 November 2017



Important Notices and Disclaimers

Not an offer of securities

This presentation contains a summary of information about Resolute and its activities that is current as at the date of this presentation unless otherwise stated. The information in this presentation is general in nature and does not purport to be complete. This presentation does not contain all the information which a prospective investor may require in evaluating a possible investment in Resolute or that would be required in a prospectus or a product disclosure statement prepared in accordance with the *Corporations Act 2001* (Cth) or any other offering document under Australian law or the securities laws of any other jurisdiction. This presentation does not constitute an offer, invitation or recommendation to subscribe for or purchase securities in Resolute Mining Limited (**Resolute**). This presentation is for information purposes only and is not an offer or invitation to acquire Resolute securities or any other financial products in any place. In particular, this presentation does not constitute an offer to sell, or the solicitation of an offer to buy, any Resolute securities in the United States.

Past and Future Performance and Forward-Looking Statements

Past performance information given in this presentation is for illustrative purposes only and should not be relied upon as an indication of future performance. This presentation includes certain forward-looking statements, including statements regarding our intent, belief or current expectations with respect to Resolute's business and operations, market conditions, results of operations and financial condition, and risk-management practices. Words such as 'project', 'foresee', 'plan', 'expect', 'aim', 'intend', 'anticipate', 'believe', 'estimate', 'may', 'should', 'will' and similar expressions are intended to identify forward-looking statements. Indications of, and guidance on, future earnings and financial position and performance are also forward-looking statements. Forward-looking statements are provided as a general guide only and should not be relied upon as an indication or guarantee of future performance. These statements relate to future events and expectations and are based on certain assumptions, which may prove to be incorrect. Forward-looking statements also involve known and unknown risks and significant uncertainties, many of which are outside the control of Resolute. Actual results, performance, actions and developments of Resolute may differ materially from those expressed or implied by the forward-looking statements in this presentation. Such forward-looking statements speak only as of the date of this presentation. There can be no assurance that actual outcomes will not differ materially from these statements. To the maximum extent permitted by law, Resolute and any of its affiliates and their directors, officers, employees, agents, associates and advisers:

- I. disclaim any obligations or undertaking to release any updates or revisions to the information in this presentation to reflect any change in expectations or assumptions;
- II. do not make any representation or warranty, express or implied, as to the accuracy, reliability or completeness of the information in this presentation, or likelihood of fulfilment of any forward-looking statement or any event or results expressed or implied in any forward-looking statement; and
- III. disclaim all responsibility and liability for these forward-looking statements (including, without limitation, liability for negligence).
- IV. Nothing in this presentation will under any circumstances create an implication that there has been no change in the affairs of Resolute since the date of this presentation.

Mineral Resources and Ore Reserves

Recipients of this presentation outside Australia should note that it is a requirement of the Australian Securities Exchange listing rules that the reporting of ore reserves and mineral resources in Australia comply with the Australasian Joint Ore Reserves Committee Code for Reporting of Mineral Resources and Ore Reserves (the JORC Code), whereas mining companies in other countries may be required to report their ore reserves and/or mineral resources in accordance with other guidelines (for example, SEC Industry Guide 7 in the United States). Recipients should note that while Resolute's mineral resource and ore reserve estimates comply with the JORC Code, they may not comply with the relevant guidelines in other countries, and do not comply with SEC Industry Guide 7. In particular, SEC Industry Guide 7 does not recognise classifications other than proven and probable reserves and, as a result, the SEC generally does not permit mining companies to disclose their mineral resources, including indicated and inferred resources, in SEC filings. Accordingly, if Resolute were reporting in accordance with SEC Industry Guide 7, it would not be permitted to report any mineral resources, including indicated and inferred resources, and the amount of reserves reported by Resolute may be lower than its estimates. You should not assume that quantities reported as "resources" will be converted to reserves under the JORC Code or any other reporting regime or that Resolute will be able to legally and economically extract them. In addition, investors should note that under SEC Industry Guide 7, mine life may only be reported based on ore reserves. Mine life estimates in this presentation assume that a portion of non-reserve resources will be converted to ore reserves, which would not be permitted under SEC Industry Guide 7.



Important Notices and Disclaimers

Competent Person Statement

The information in this presentation that relates to the Exploration Results, Mineral Resources and Ore Reserves is based on information compiled by Mr Andrew Goode who is a member of the Australasian Institute of Mining and Metallurgy and Mr Bruce Mowat, a member of The Australian Institute of Geoscientists. Mr Andrew Goode and Mr Bruce Mowat both have more than 5 years' experience relevant to the styles of mineralisation and type of deposit under consideration and to the activity which they are undertaking to qualify as a Competent Person, as defined in the 2012 Edition of the "Australasian Code for Reporting of Exploration Results, Mineral Resources and Ore Reserves". Mr Andrew Goode and Mr Bruce Mowat are full time employees of a subsidiary of Resolute and each hold equity securities in the Resolute. They have consented to the inclusion of the matters in this presentation based on the information in the form and context in which it appears. This information was prepared and disclosed under the JORC Code 2012 except where otherwise noted. Particular Reserves and Resources remain 2004 JORC compliant and not updated to JORC Code 2012 on the basis that that information has not materially changed since it was last reported.

Not Financial Product Advice

This presentation does not constitute financial product advice, investment, legal, taxation or other advice and is not intended to be used or relied upon as the basis for making an investment decision. This presentation is not a recommendation to acquire Resolute securities and has been prepared without taking into account the investment objectives, taxation situation, financial situation or needs of individuals. Before making any investment decision in connection with any acquisition of Resolute securities, prospective investors should consider the appropriateness of the information having regard to their own objectives, tax situation, financial situation and needs and seek financial, legal and taxation advice appropriate to their jurisdiction. To the maximum extent permitted by law neither Resolute nor its related corporations, directors, employees or agents nor any other person accepts liability for any loss arising from the use of this presentation or its contents or otherwise arising in connection with it. You represent and confirm by attending and or retaining this presentation that you accept the above conditions.

No Liability

The information contained in this presentation has been prepared in good faith by Resolute, however no guarantee, representation or warranty expressed or implied is or will be made by any person (including Resolute and its affiliates and their directors, officers, employees, associates, advisers and agents) as to the accuracy, reliability, correctness, completeness or adequacy of any statements, estimates, options, conclusions or other information contained in this presentation. No person other than Resolute is responsible for the preparation of this presentation. To the maximum extent permitted by law, Resolute and its affiliates and their directors, officers, employees, associates, advisers and agents each expressly disclaims any and all liability, including, without limitation, any liability arising out of fault or negligence, for any loss arising from the use of or reliance on information contained in, arising out of or derived from, or for omissions from, this presentation including, without limitation, any financial information, any estimates, forecasts, or projections and any other financial information derived therefrom. Statements in this presentation are made only as of the date of this presentation unless otherwise stated and the information in this presentation remains subject to change without notice. No responsibility or liability is assumed by Resolute or any of its affiliates (or their directors, officers, employees, associates, advisers and agents) for updating any information in this presentation or to inform any recipient of any new or more accurate information or any errors or mis-descriptions of which Resolute and any of its affiliates or advisers may become aware.





FY17

329,8340Z Total Gold Production All-In Sustaining Cost (AISC) Total Gold Production

317,2420z A\$1,717/0z **Total Gold Sold**

Average Price Received (A\$/oz)

Create Value.



FY17



Revenue from gold and silver sales

A\$177M Gross profit from operations





Create Value.



FY17

49%

Return on Equity

18.6 C

Diluted earnings per share







Three years running...

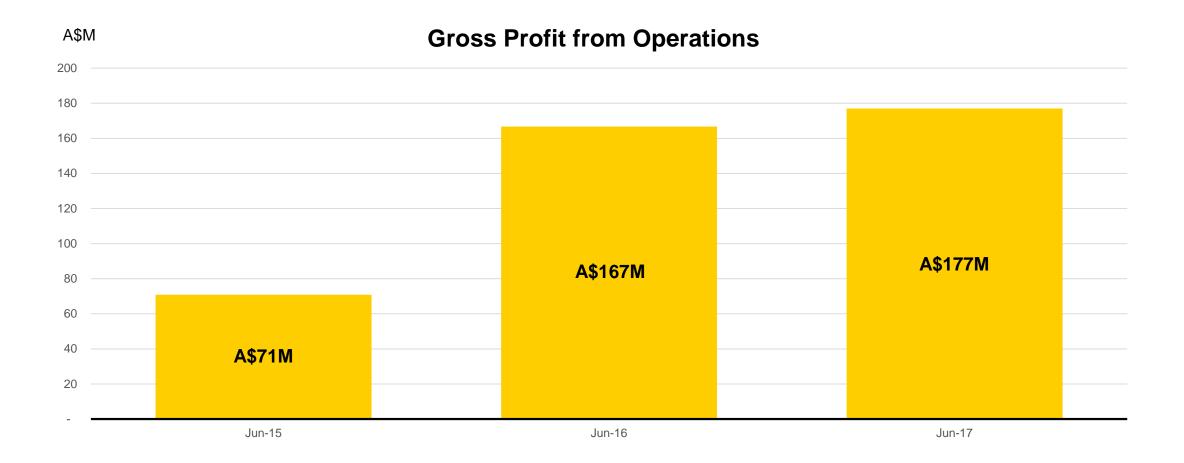
Track record of strong operating performance



		FY15	FY16	FY17
	Original Guidance	315koz	315koz	300koz
Production (oz)	Actual	329koz	315koz	330koz
	Achieved	\checkmark	\checkmark	\checkmark
AISC	Original Guidance	A\$1,280/oz	A\$1,280/oz	A\$1,280/oz
	Actual	A\$1,094/oz	A\$1,200/oz	A\$1,132/oz
(A\$/oz)	Achieved	\checkmark	\checkmark	\checkmark
	Average Spot	A\$1,457/oz	A\$1,602/oz	A\$1,661/oz
Price (A\$/oz)	Received	A\$1,467/oz	A\$1,624/oz	A\$1,717/oz
	Achieved	\checkmark	\checkmark	\checkmark

Increasing profits from operations

Strong operating performance reflected in financial results

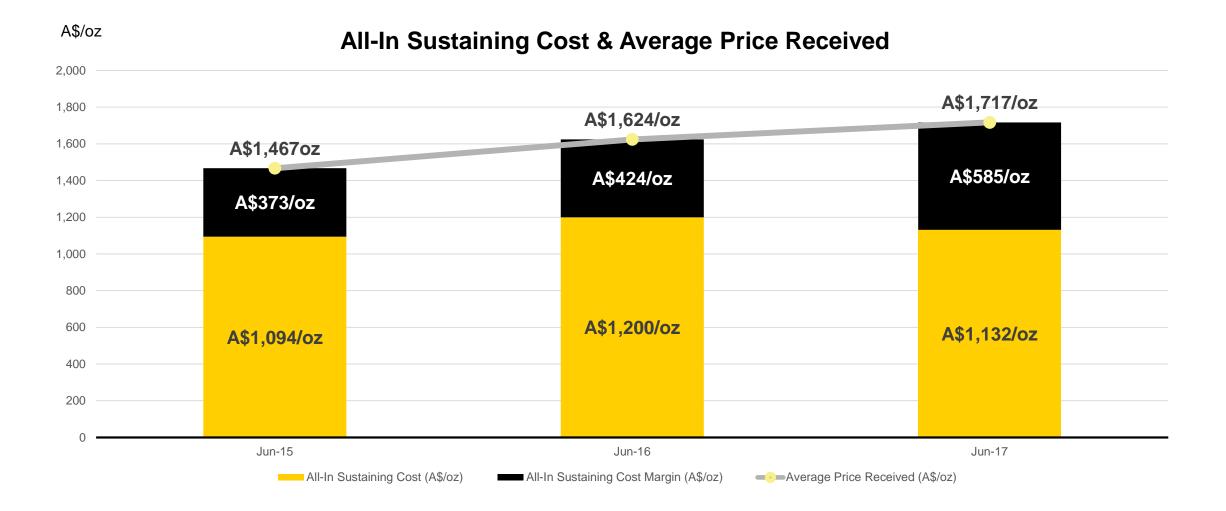




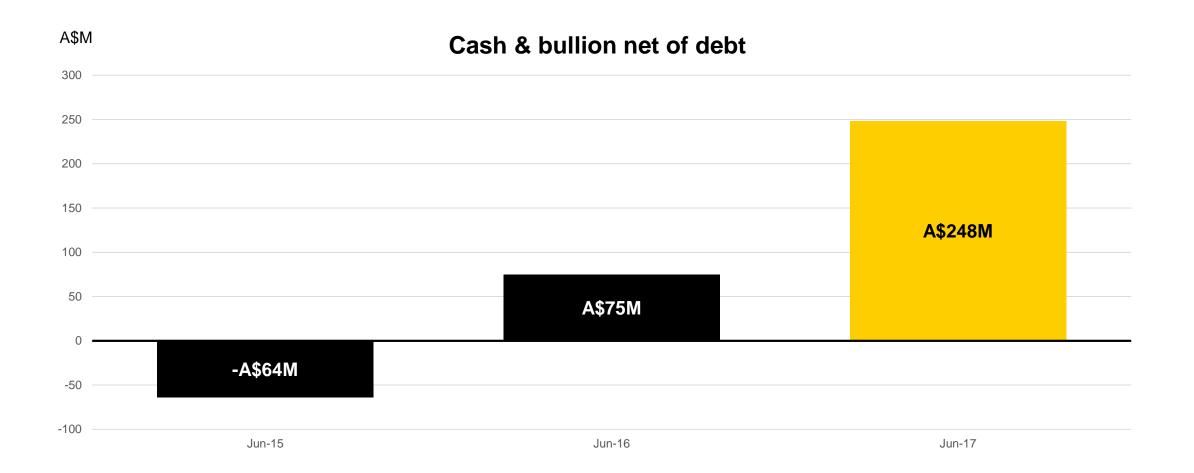
Increasing AISC margin

Active sales and lower costs deliver increasing AISC margin



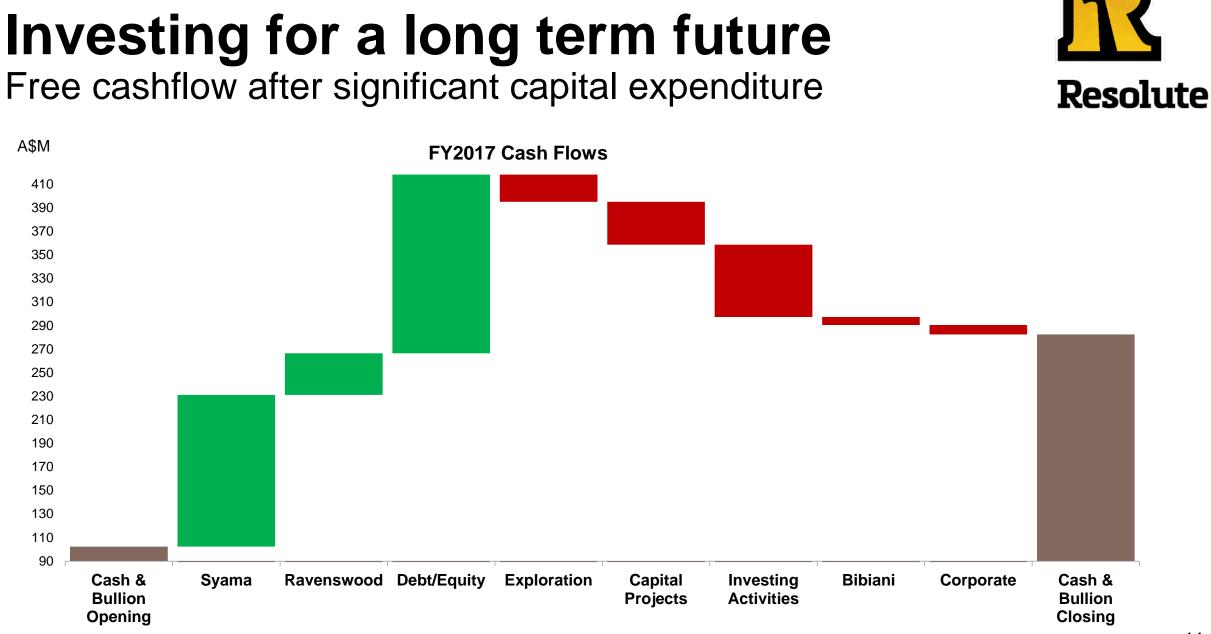


Balance Sheet Strength



A financial turnaround driven by free cashflow generation

Resolute



Resolute

Resolute gold dividend

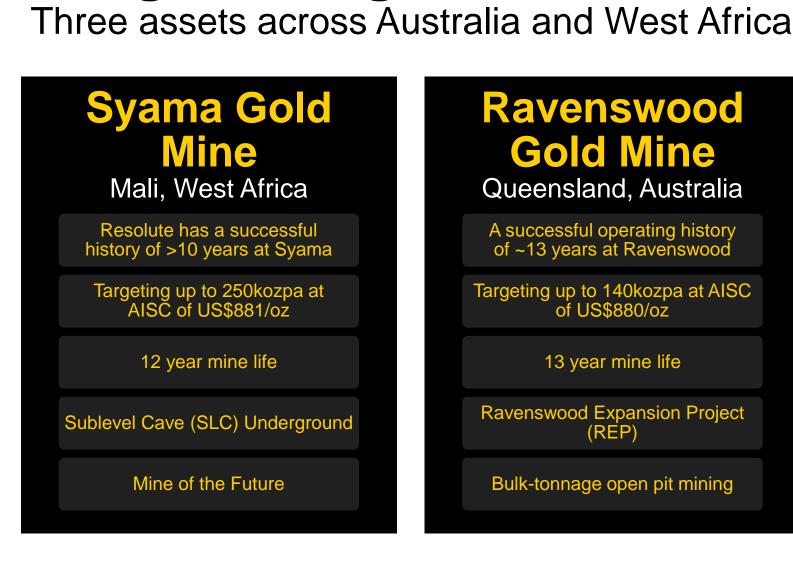
Resolute has an innovative partnership with The Perth Mint to provide shareholders the unique opportunity to receive dividend payments in gold.

2.0 cents per share dividend in cash or gold

Your gold awaits







Ravenswood Gold Mine Queensland, Australia

Long life, large scale assets

A successful operating history of ~13 years at Ravenswood

Targeting up to 140kozpa at AISC of US\$880/oz

13 year mine life

Ravenswood Expansion Project (REP)

Bulk-tonnage open pit mining

Bibiani Gold Mine

Ghana, West Africa

Resolute acquired the Bibiani Gold Mine in mid-2014

Targeting >100kozpa at AISC of below US\$858/oz

Successful Phase 1 drilling program in 2014-2015

Initial 5 year mine life

Phase 2 drilling targeting >100kozpa for 10 years





Syama Gold Mine Operation Highlights

FY17 Operating Performance



	Ore Mined (t)	Ore Milled (t)	Head Grade (g/t)	Recovery (%)	Total Production (Gold oz)	AISC A\$/oz
Syama Sulphide	1,215,153	2,106,371	2.59	69.8	136,000	1,001
Syama Oxide	1,319,596	1,340,097	2.84	83.2	101,830	960
Syama Total	2,534,749	3,446,468	2.68	75.3	237,830	984

FY18 Production Guidance

	Gold Production (oz)	AISC (A\$/oz)	AISC (US\$/oz)
Syama Sulphide	130,000	1,050	788
Syama Oxide	90,000	1,260	945
Syama Total	220,000	1,136	852

Syama Gold Mine Overview

Production RateSulphideOxide2.4Mtpa1.5Mtpa(170kozpa)(70kozpa)

12 Vear Underground Mine Life

Total

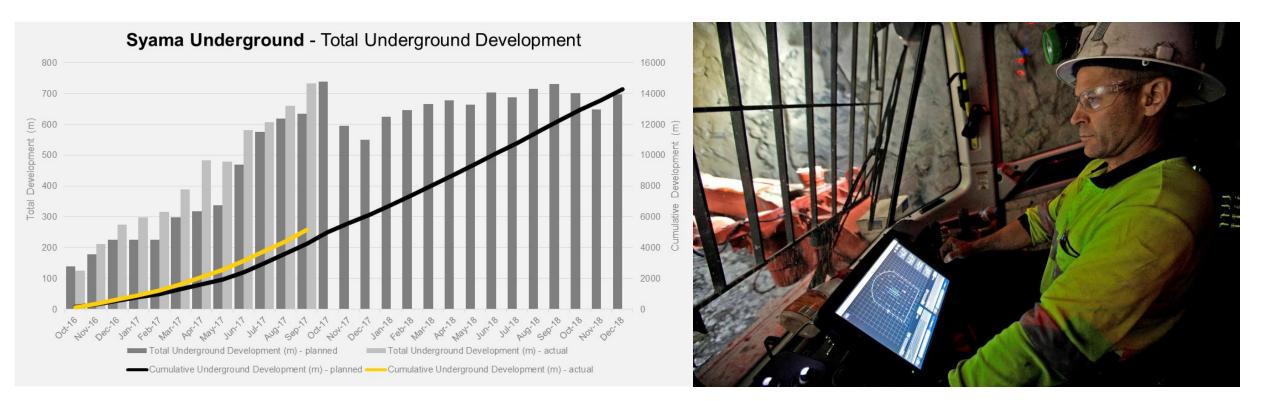
Resource*

Total Reserve

LOM AISC - Underground

* Includes upgraded Syama U/G resource – see ASX Ann. 23 October 2017

Rapid Underground Development Syama Underground ahead of schedule

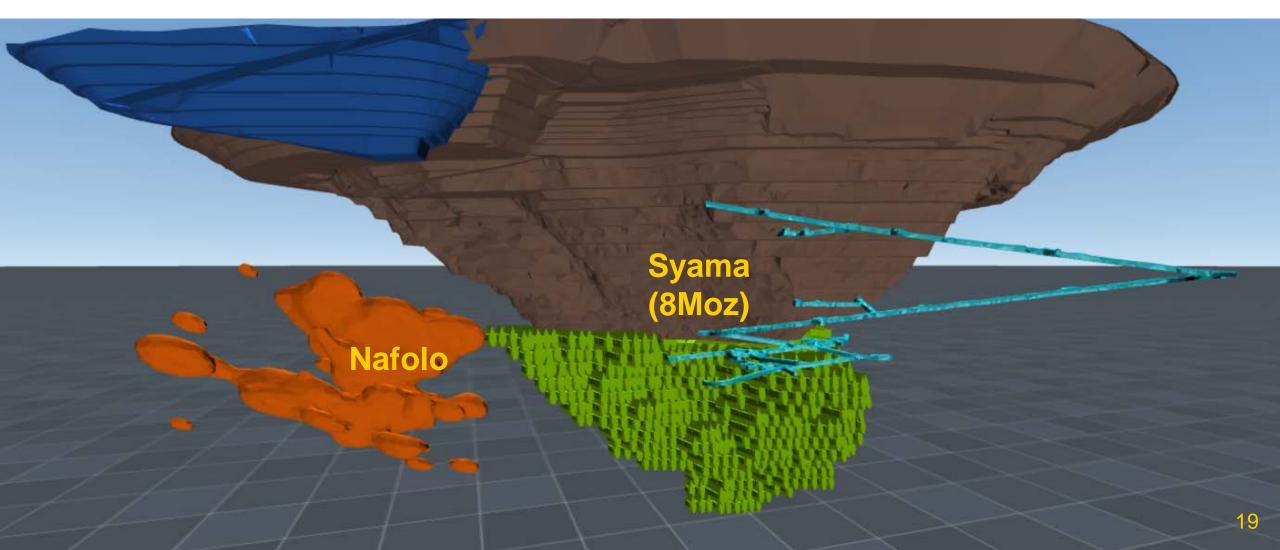


- Underground mine development has advanced more than 6km
- Semi-automated drilling with Sandvik DD422i allowing longer rounds and more rapid underground development with less overbreak



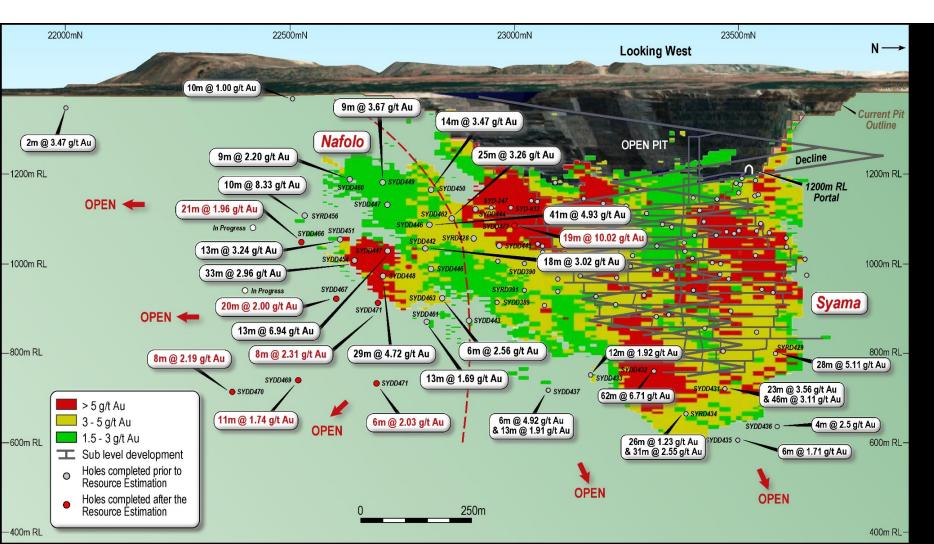
Syama Underground A world class sublevel cave in the making...







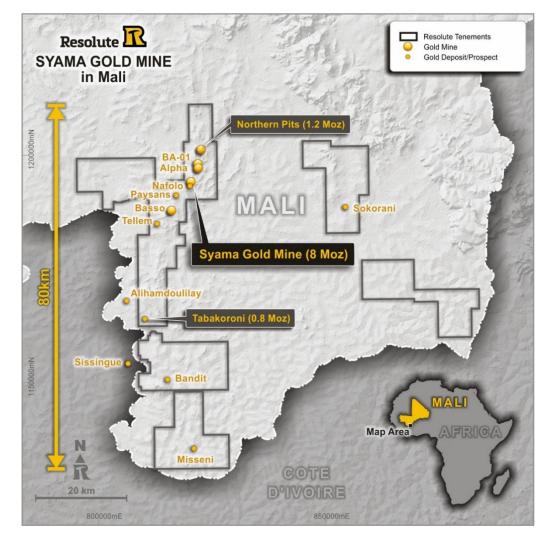
A major gold discovery at Syama Exciting new discovery at Nafolo



- Adjacent to 8Moz
 Syama deposit
- Potential to transform
 Syama operation
- Untested to the south and at depth
- All drillholes to date have intersected gold mineralisation
- Remains open in all directions

A world class opportunity 10Moz and counting, 80km of strike untested below ~200m





- Resolute controls an 80km strike length of the 10Moz Syama shear zone
- Majority of exploration to date has been focused on shallow oxide open pit orebodies
- Significant exploration upside below current open pit designs extending high grade shoots at depth
- World class tenure covering an underexplored belt already yielding a number of multi-million ounce orebodies

Syama Gold Mine One of Africa's premier gold mines



Randgold	Acacia	Centamin	Sukari Ahafo		Randgold	
Kibali	Bulyanhulu	Sukari			Loulo	
19.7Moz	18.7Moz	12.9Moz			9.9Moz	
Goldfields	AngloGold	Goldfields	AngloGold	lamgold	Randgold	
Tarkwa	Geita	Damang	Iduapriem	Essakane	Gounkoto	
9.1Moz	7.3Moz	6.0Moz	5.6Moz	5.1Moz	4.8Moz	



Ravenswood Gold Mine

Australia

Ravenswood Gold Mine Operation Highlights



FY17 Operating Performance


	Ore Mined	Ore Milled	Head Grade	Recovery	Total Production	AISC	
	(t)	(t)	(g/t)	(%)	(Gold oz)	A\$/oz	
FY17 Actual	2,366,159	1,995,293	1.54	93.1	92,004	1,406	

FY18 Production Guidance

	Gold Production	AISC	AISC
	(oz)	(A\$/oz)	(US\$/oz)
FY18 Production Guidance	80,000	1,520	1,145
LOM Average Annual	102 500	1 166	970
Production	123,500	1,166	872

Ravenswood Gold Mine Overview

Production Rate Post 2020 +130kozpa





Mine Life

AS1 1660Z LOM AISC

Ravenswood Expansion Project (REP)

Resolute

Current status and continuous improvement

Current status:

- 13 year mine life, 1.8Moz in reserves
- Processing plant capacity of 5Mtpa
- Currently operating at 2.8Mtpa from Mt Wright (underground) and Nolans East (open pit)
- Re-opening two open pits:
 - Buck Reef West: 524koz reserve (18.3Mt @ 0.9g/t Au)
 - Sarsfield: 1.17Moz reserve (47.1Mt @ 0.8g/t Au)
- Received environmental and heritage approval to re-commence open pit mining at Sarsfield

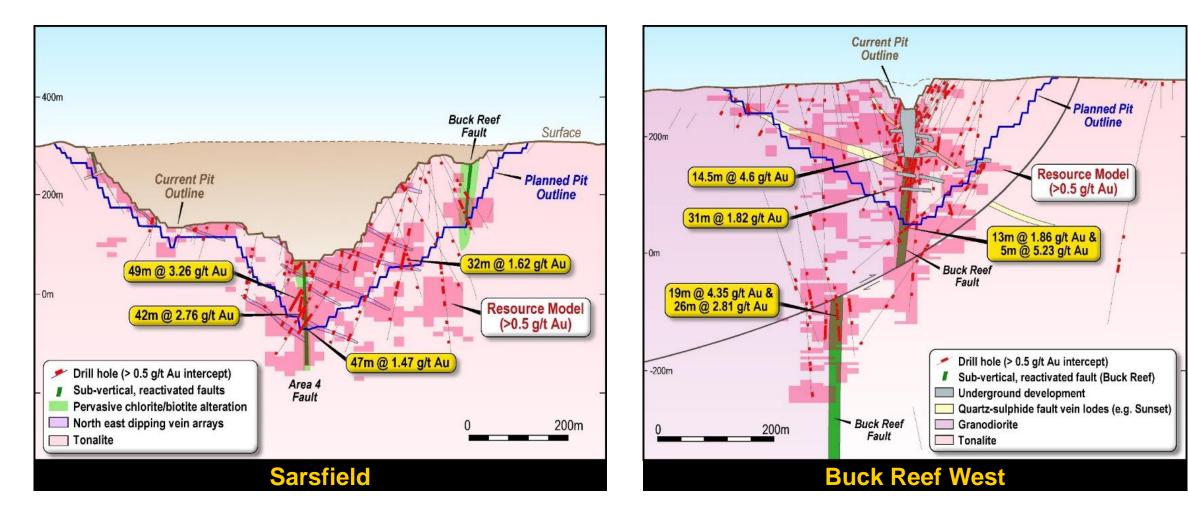
Continuous improvement:

- Owner operator, larger equipment potential to drive lower mining costs
- Beneficiation of low grade ore (0.3-0.7g/t Au) providing additional production ounces and mine plan flexibility
- Drill testing high grade underground mining potential at Buck Reef Deeps
- Satellite high grade brownfields exploration upside potential

Sarsfield and Buck Reef West



Two large scale, bulk tonnage open pits







Mining Rate12010012010010000001000000Proposed Annual Production

US\$72N Pre-production capex

Initial Mine Life

231

and also being

9 months Timeline to production

Total

Total

Reserve

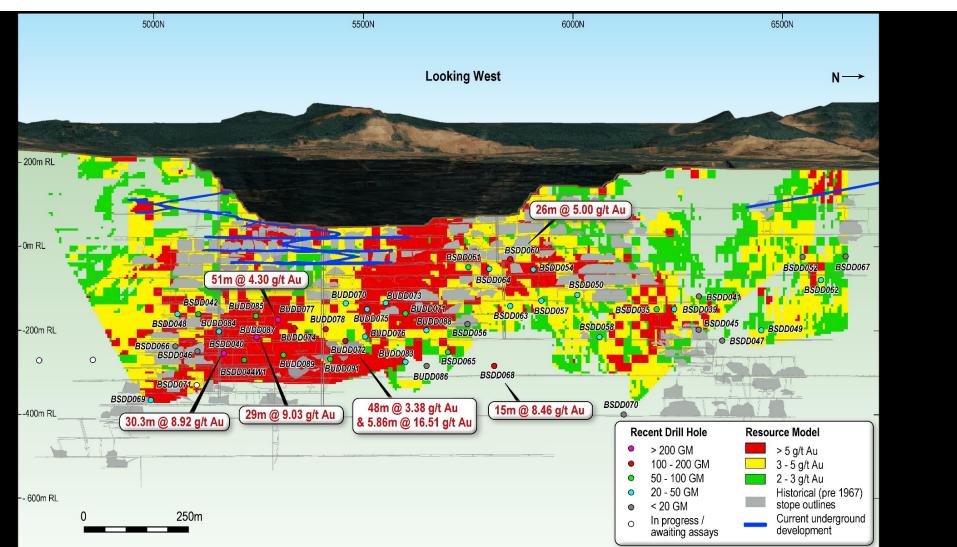
AISC

Resource*

Bibiani Gold Mine

Phase two drilling success





Exploration for growth

Exploring to expand the business, not stay in business



\$40 Egypt Mali \$35 \$30 Democratic Republic of the Congo \$25 Côte d'Ivoire \$20 Tanzania \$15 Ghana \$10 \$5 \$0 FY16 FY17 FY18 FY15

Exploration Expenditure

Looking for New Opportunities



Africa: the future is gold

Platform for Growth Transformation enables bold ambition



- Resolute has mined more than 8 million ounces from 9 Gold mines in Australia and Africa
- Operating expertise, build experience, and success in development
- Strongest Balance sheet position in the Company's history
- Large and growing resource base
- Focus on technical excellence and innovation advantage
- Unique skill set and reputation in Africa
- Increased investment in exploration
- Looking for value generating acquisition opportunities
- Building a portfolio of Resolute Gold Mines



Corporate Summary (ASX:RSG)

Shares on issue	741,477,595	1.9
Share Price	A\$1.04 as at 27 Nov 2017	1.7
Market Capitalisation	A\$771M (US\$586M)	1.5 1.3
Average daily volume	8.0M Shares	1.1
Cash, bullion, investments	A\$230M (US\$176M) at 30 Sept 2017	0.9
Debt	A\$21M (US\$16M) at 30 Sept 2017	0.7
FY18 Guidance	300,000oz gold production @ AISC A\$1,280/oz (US\$960/oz)	28-10 ¹ 28-10 ⁶⁶ 28
Dividend Policy	2% of annual gold production offered in gold or cash	
Substantial Shareholders	ICM Global Funds 19.99% Van Eck 9.97%	Analyst
Institutional Shareholders	Oppenheimer Funds IFM Investors Baker Steel Capital Managers L1 Capital Investec Asset Management	Coverage



Argonaut
Baillieu Holst
Bell Potter
Canaccord Genuity
Citigroup
Euroz
Global Mining Research
Hartleys
Macquarie
Morgan Stanley
RBC Capital Markets
RFC Ambrian

James Wilson Warren Edney Duncan Hughes Patrick Chang Trent Allen Jon Bishop David Cotterell Paul Howard Ben Crowley Brendan Fitzpatrick Paul Hissey Jim Taylor

84

Appendix 1: Mineral Resources Statement 2017



MINERAL RESOURCES ¹	MEASURED		INDICATED		INFERRED			TOTAL			Group share		
	kt	g/t	koz	kt	g/t	koz	kt	g/t	koz	kt	g/t	koz	koz
Ravenswood (Australia)													100%
Sarsfield (insitu) ²	45,522	0.8	1,168	38,497	0.7	882	22,079	0.7	518	106,098	0.8	2,568	2,568
Buck Reef West ²	18,400	0.9	532	20,400	0.8	525	17,000	0.7	383	55,800	0.8	1,440	1,440
Sub Total O/C	63,922	0.8	1,700	58,897	0.7	1,407	39,079	0.7	901	161,898	0.8	4,008	4,008
Mt Wright (insitu) ³	311	3.5	35				1,079	3.1	107	1,390	3.2	142	142
Welcome Breccia							2,036	3.2	208	2,036	3.2	208	208
Stockpiles				11	2.6	1				11	2.6	1	1
Sub Total UG	311	3.5	35	11	2.6	1	3,115	3.2	315	3,437	3.2	351	351
Ravenswood Total	64,233	0.8	1,735	58,908	0.7	1,408	42,194	0.9	1,216	165,335	0.8	4,359	4,359
Syama (Mali)													80%
Syama UG (insitu)⁵				45,600	3.2	4,700	10,300	3.0	1,000	55,900	3.2	5,700	4,560
Sulphide Stockpiles	55	1.7	3	3,339	1.4	146				3,394	1.4	149	119
Sub Total (Sulphides)	55	1.7	3	48,939	3.1	4,846	10,300	3.0	1,000	59,294	3.1	5,849	4,679
Syama Oxide Satellites	2,337	2.1	159	6,531	1.9	409	2,342	2.1	155	11,210	2.0	723	578
Syama Satellite Stockpiles	824	1.9	51	962	1.8	54	64	1.4	3	1,850	1.8	108	86
Sub Total Satellites	3,161	2.1	210	7,493	1.9	463	2,406	2.0	158	13,060	2.0	831	665
													85%
Tabakoroni	3,210	2.9	296	4,010	2.2	289	3,000	2.0	193	10,220	2.4	778	661
Syama Total	6,426	2.5	509	60,442	2.9	5,598	15,706	2.7	1,351	82,574	2.8	7,458	6,005
Bibiani (Ghana)													90%
Bibiani (insitu) ⁴				13,255	3.5	1,493	8,438	3.7	1,011	21,693	3.6	2,504	2,254
Bibiani Total	0	0.0	0	13,255	3.5	1,493	8,438	3.7	1,011	21,693	3.6	2,504	2,254
Total Resources	70,659	1.0	2,244	132,605	2.0	8,499	66,338	1.7	3,578	269,602	1.7	14,321	12,618

1) Mineral Resources are inclusive of Ore Reserves. Differences may occur due to rounding.

2) Resources and Reserves are reported above 0.4 g/t cut off for Sarsfield, Nolans East and Buck Reef West.

3) Mt Wright Reserves are reported above 2.3 g/t cut off and Resources above 1.8 g/t cut off.

4) Bibiani Reserves and Resources quoted above a 2.0 g/t cut off.

5) Syama Underground Resources quoted above 1.5g/t cut off and Reserves above a 1.9 g/t cut off.

Includes upgraded Syama U/G resource – see ASX Ann. 23 October 2017 Includes upgraded Bibiani resource – see ASX Ann. 18 October 2017

Appendix 2: Ore Reserves Statement 2017



ORE RESERVES	PROVED				PROBABLE			TOTAL		
OKE RESERVES	kt	g/t	koz	kt	g/t	koz	kt	g/t	koz	koz
Ravenswood (Australia)										100%
Sarsfield (insitu) ²	28,450	0.8	747	18,640	0.7	423	47,090	0.8	1,170	1,170
Nolans East	1,543	0.8	37	612	0.7	14	2,155	0.7	51	51
Buck Reef West ²	13,652	0.9	400	4,669	0.8	124	18,321	0.9	524	524
Stockpiles (O/C)	482	0.6	9	319	0.6	7	801	0.6	16	16
Sub Total O/C	44,127	0.8	1,193	24,240	0.7	568	68,367	0.8	1,761	1,761
Mt Wright (insitu) ³	258	2.6	22				258	2.7	22	22
Stockpiles				11	2.6	1	11	2.6	1	1
Sub Total UG	258	2.6	22	11	2.6	1	269	2.7	23	23
Ravenswood Total	44,385	0.9	1,215	24,251	0.7	569	68,636	0.8	1,784	1,784
Syama (Mali)										80%
Syama UG (insitu) ⁵				23,855	2.8	2,171	23,855	2.8	2,171	1,737
Sulphide Stockpiles	55	1.7	3	3,339	1.4	146	3,394	1.4	149	119
Sub Total (Sulphides)	55	1.7	3	27,194	2.7	2,317	27,249	2.6	2,320	1,856
Syama Oxide Satellites	896	2.4	68	1,459	2.4	112	2,355	2.4	180	144
Syama Satellite Stockpiles	824	1.9	51	962	1.8	54	1,786	1.8	105	84
Sub Total Satellites	1,720	2.2	119	2,421	2.1	166	4,141	2.1	285	228
										85%
Tabakoroni	1,335	3.1	133	1,821	2.8	163	3,156	2.9	296	252
Syama Total	3,110	2.6	255	31,436	2.6	2,646	34,546	2.6	2,901	2,336
Bibiani (Ghana)										90%
Bibiani (insitu) ⁴				5,480	3.7	644	5,480	3.7	644	580
Bibiani Total	0	0.0	0	5,480	3.7	644	5,480	3.7	644	580
Total Reserves	47,495	1.0	1,470	61,167	2.0	3,859	108,662	1.5	5,329	4,699

1) Mineral Resources are inclusive of Ore Reserves. Differences may occur due to rounding. 2) Reserves for Buck Reef West, Nolans East and Sarsfield are reported above 0.4 g/t cut off.

3) Mt Wright Reserves are reported above 2.3 g/t cut off and Resources above 1.8 g/t cut off.

4) Bibiani Reserves and Resources quoted above a 2.0 g/t cut off.

5) Syama Underground Reserves quoted above a 1.9 g/t cut off.

Includes upgraded Syama U/G resource - see ASX Ann. 23 October 2017 Includes upgraded Bibiani resource - see ASX Ann. 18 October 2017

Mine Gold. Create Value.



