

FOR THE PERIOD ENDING 30 SEPTEMBER 2021

Unit 202, Level 2, 39 Mends Street, South Perth WA 6151 Tel: +61 (8) 6373 5130 Fax: +61 (8) 9388 7559 Email: tanamigold@tanami.com.au Website: www.tanami.com.au ABN: 51 000 617 176

CORPORATE

Cash and Cash Equivalents

As at 30 September 2021, Tanami Gold NL ("Tanami" or the "Company") had available cash of \$38.061 million.

Northern Star Resources Limited Shares

As at 30 September 2021, the Company held 500,000 Northern Star Resources Limited ("Northern Star") shares.

50/50 Joint Venture with Northern Star

On 16 September 2021 the Company announced that the transaction to establish a 50/50 joint venture covering the Central Tanami Project in the Northern Territory had been completed following Shareholder approval at the Company's EGM held on 17 August 2021, and the transfer of a 10% joint venture interest by Tanami to ASX listed Northern Star for a A\$15 million cash payment to Tanami, which was received by Tanami on 15 September 2021.

A joint venture management company was registered, through which both Tanami and Northern Star will jointly fund all exploration and development activities on the Central Tanami Project Joint Venture ("CTPJV").

The objective of the CTPJV is to develop and mine the Groundrush gold deposit and any Ore Reserves and Mineral Resources delineated in the CTPJV tenements at the earliest possible time, utilising existing mining infrastructure already in place on the project area, commensurate with good mining practice. The programs are scheduled to commence in late 2021 following approval of the initial budget by the CTPJV Management Committee and mobilisation of a drill rig to site.

On 19 October 2021 the Company announced that Mr Joe McDiarmid had been appointed as General Manager of the CTPJV. Mr McDiarmid is a consultant mining engineer and manager with experience in executive, management, operational, technical and leadership roles in resource companies globally for over 20 years. His recent experience managing international technical teams covering open pit and underground studies, Ore Reserves and due diligence work, coupled with experience in starting successful operations has given Mr McDiarmid exposure to a variety of mining methodologies plus a well-developed understanding of the commercial, functional and safety aspects of mining operations.

EXPLORATION

Central Tanami Project (50% Tanami)

Northern Star advised that heavy unseasonal rainfall continued to impact the movement of personnel in and around the project area. Government mandated COVID-19 restrictions in multiple states materially impacted personnel travel, and onground exploration activities were minimal due to restricted staff movements. Work completed during the quarter included:

- A scope of works and drill tender was distributed to drilling contractors for the proposed diamond core drilling program at Jims.
- Construction of all-weather drill pads for the upcoming program at Jims commenced.
- An air core ("AC") drilling program at Cave Hill was partially completed.

Drilling

- Jims

Northern Star advised that following the distribution of a scope of work and drill tender to drilling contractors, a drilling contractor has been secured to complete a diamond core drill program at the Jims Gold Deposit. This initial program is designed to target the down-plunge extension of known mineralisation at Jims, with a view to providing pertinent information that will establish a platform from which future resource definition drilling campaigns in this area can rapidly

quarterly report FOR THE PERIOD ENDING 30 SEPTEMBER 2021

advance. The drill rig is expected onsite during the next quarter with the program scheduled to be completed before the end of 2021.

Construction of all-weather dill pads for the proposed drilling program commenced during the quarter.

- Cave Hill

Northern Star advised that AC drilling commenced at the Cave Hill prospect during the quarter, but was cancelled on 20 September 2021 following the drilling contractor's poor production rates and failure to reach targeted hole depths (60m). A total of 15 drill holes (678m), including one re-drill, were completed out of a planned 53 hole program that was being completed on 100m centres on five, one-kilometre spaced lines on the southern part of EL10411 (Figure 1).

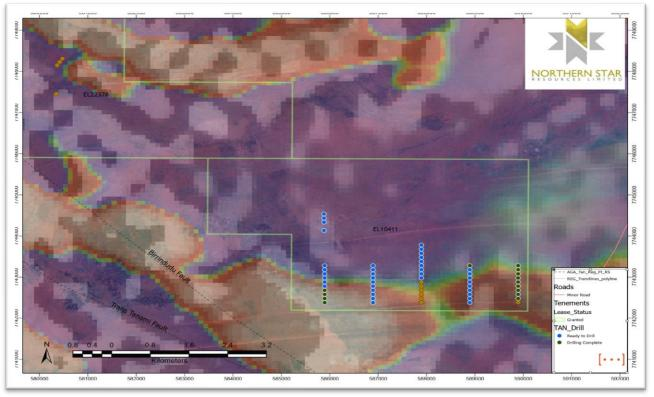


Figure 1: Completed drilling at Cave Hill. Background image regional magnetics.

The target area has no outcrop but based on historical drilling, the area is underlain with thick sequences of swelling lacustrine clays, Antrum Basalt cover sequence and prospective Dead Bullock Formation at depth.

The target area is approximately 16 kilometres northwest of Newmont Corporation's Callie Gold Mine adjacent to the interpretated Trans Tanami fault zone. Both the Cave Hill and Callie Gold Mine areas are coincident with a highly magnetic corridor adjacent to interpretated granite contacts (Figure 2).

Completed drill hole depth ranged from 18 to 108m, however the rig generally failed to penetrate the transported and clay cover sequences to intersect the bedrock.

A total of 167 four metre composite samples were collected and despatched to ALS Perth for analysis by fire assay with ICP-AES finish with several end of hole samples sent for multi-element analysis. All assays were pending at the end of the quarter.

FOR THE PERIOD ENDING 30 September 2021

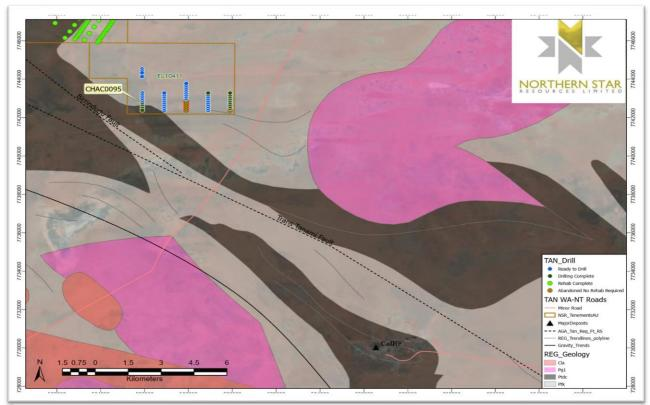


Figure 2: Drilling at Cave Hill over geological interpretation and relationship to Callie Gold Mine stratigraphy

Tenement Management

Northern Star advised the following updates for the tenements during the quarter:

- Cave Hill Project Combined Report lodged 15/09/2021
- EL10411 2-year extension granted 29/09/2021 new expiry date 03/06/2023
- EL22378 2-year extension granted 29/09/2021 new expiry date 07/06/2023

A 10% interest in each tenement that collectively forms the Central Tanami Project was transferred by Tanami to Northern Star as part of the transaction to establish a 50/50 Joint Venture. Tanami's interest in each tenement decreased from 60% to 50% during the quarter.

FOR THE PERIOD ENDING 30 September 2021

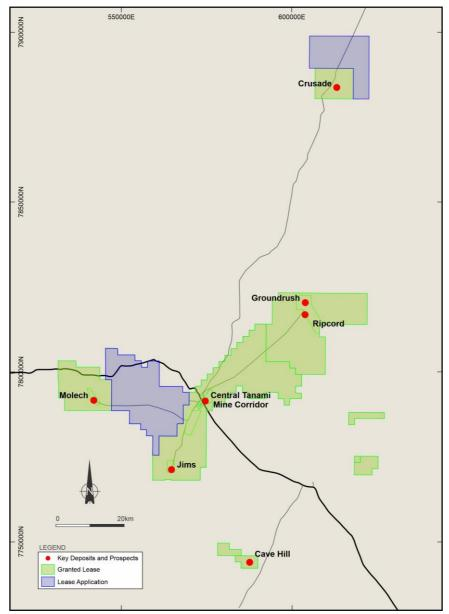


Figure 3: Central Tanami Project Joint Venture Holding

Transactions to Related Parties

As reported in the quarterly cash flow report part 6.1, amounts paid to related parties of \$99k consist of directors' fees and expenses paid during the quarter of \$70k and Chief Financial Officer fees paid to Dragon Mining Limited of \$25k, a company with the same major shareholder.

FOR THE PERIOD ENDING 30 September 2021

MINERAL RESOURCES

Table 1: Central Tanami Project Joint Venture Mineral Resources as at 30 June 2021 (50% Tanami)

		Resource Category										
Mineral Lease	Measured			Indicated		Inferred			Total			
	Tonnes	Grade	Ounces	Tonnes	Grade	Ounces	Tonnes	Grade	Ounces	Tonnes	Grade	Ounces
MLS153	1,051,000	2.2	73,000	3,046,000	2.2	217,000	849,000	2.7	74,000	4,946,000	2.3	365,000
MLS167	2,709,000	3.4	293,000	2,613,000	2.9	244,000	2,050,000	2.9	191,000	7,372,000	3.1	728,000
MLS168	854,000	2.2	60,000	314,000	1.6	16,000	1,094,000	1.6	58,000	2,262,000	1.8	133,000
MLS180	545,000	3.3	57,000	872,000	2.7	76,000	269,000	2	18,000	1,685,000	2.8	151,000
EL28282	1,096,000	2.7	96,000	176,000	1.8	10,000	142,000	2.7	12,000	1,415,000	2.6	119,000
ML22934 – Groundrush	-	-	-	4,054,000	3.4	438,000	6,602,000	3.3	691,000	10,656,000	3.3	1,129,000
ML22934 – Ripcord	-	-	-	-	-	-	1,100,000	2.5	89,000	1,100,000	2.5	89,000
Sub Total	6,255,000	2.9	579,000	11,075,000	2.8	1,001,000	12,106,000	2.9	1,133,000	29,436,000	2.9	2,713,000
Stockpiles	1,400,000	0.7	31,000	-	-	-	-	-	-	1,400,000	0.7	31,000
Total	7,655,000	2.5	610,000	11,075,000	2.8	1,001,000	12,106,000	2.9	1,133,000	30,836,000	2.8	2,744,000

Notes to accompany Table 1

- 1. Resource estimations completed using MineMap, Vulcan and Micromine software packages comprising a combination of ellipsoidal inverse distance and ordinary kriging grade interpolation methods.
- 2. Variable gold assay top cuts were applied based on geostatistical parameters and historical production reconciliation.
- 3. Resources reported above relevant cut-offs based on economic extractions, varying between 0.7g/t Au and 2.5g/t Au block model grade.
- 4. Stockpile figures from previously reported Otter Gold Mines NL 2001 Mineral Resource estimate less recorded treatment by Newmont Asia Pacific.
- 5. Tonnes and ounces rounded to the nearest thousand and grade rounded to 0.1g/t. Rounding may affect tallies.
- 6. On 4th of August 2015, an unincorporated joint venture ("JV") was formed between the Company and Northern Star Resources Limited who purchased an initial 25% interest in the Company's CTP. On 14 September 2018, the Company exercised the first put option available to it under the JV to sell a further 15% in the CTP. As a result of the completion of the 50/50 CTP Joint Venture with Northern Start the Company holds a 50% interest in the Mineral Resources stated in this table as at 30 September 2021.

quarterly report FOR THE PERIOD ENDING 30 SEPTEMBER 2021

ESTIMATION GOVERNANCE STATEMENT

The Company ensures that all Mineral Resource calculations are subject to appropriate levels of governance and internal controls.

Exploration results are collected and managed by an independent competent qualified geologist. All data collection activities are conducted to industry standards based on a framework of quality assurance and quality control protocols covering all aspects of sample collection, topographical and geophysical surveys, drilling, sample preparation, physical and chemical analysis and data and sample management.

Mineral Resource estimates are prepared by qualified independent Competent Persons. If there is a material change in the estimate of a Mineral Resource, the estimate and supporting documentation in question is reviewed by a suitable qualified independent Competent Persons.

The Company reports its Mineral Resources on an annual basis in accordance with JORC Code 2004 and 2012.

COMPETENT PERSON'S STATEMENT

The information in this report pertaining to Mineral Resources for the Central Tanami Project excluding ML22934 – Groundrush were compiled by Mr Bill Makar (MAusIMM), former Consultant Geologist – Tanami Gold NL, Mr Michael Thomson (MAusIMM), former Principal Geologist for Tanami Gold NL, Mr Steven Nicholls (MAIG), former Senior Geologist for Tanami Gold NL, Mrs. Claire Hillyard (MAusIMM), former Resource Geologist for Tanami Gold NL, Mr Mark Drabble (MAusIMM) – Principal Consultant Geologist, Optiro Pty Ltd and Mr Peter Ball (MAusIMM), Director of Datageo Geological Consultants. Mr Makar, Mr Thomson, Mr Nicholls, Mrs. Hillyard, Mr Drabble and Mr Ball have sufficient experience which is relevant to the style of mineralisation and type of deposit under consideration to qualify as Competent Persons as defined in the 2004 JORC Code. The Mineral Resources were prepared and disclosed in the Tanami Gold NL Quarterly Report for the period Ending 30 June 2014 in accordance with the 2004 Edition of the Australasian Code for Reporting of Exploration Results, Mineral Resources and Ore Reserves (2004 JORC Code), which was released to the ASX on the 30 July 2014. The Mineral Resources have not been updated since to comply with the 2012 Edition of the Australasian Code for Reporting of Exploration Results, Mineral Resources and Ore Reserves (2012 JORC Code) on the basis that the information has not materially changed since it was last reported. Mr Makar, Mr Thomson, Mr Nicholls, Mrs. Hillyard, Mr Drabble and Mr Ball have previously provided consent for the inclusion of the matters based on their information in the form and context in which it appears.

The Company confirms that it is not aware of any new information or data that materially affects the Mineral Resources as reported on the 30 July 2014, and the assumptions and technical parameters underpinning the estimates in the 30 July 2014 release continue to apply and have not materially changed.

Mr Neale Edwards BSc (Hons), a Fellow of the Australian Institute of Geoscientists, who is a Director of Tanami Gold NL and has sufficient experience which is relevant to the style of mineralisation and type of deposit under consideration and to the activity which he is undertaking to qualify as Competent Person as defined in the 2012 Edition of the Australasian Code of Reporting for Exploration Results, Mineral Resources and Ore Reserves confirms that the form and context in which the Mineral Resources dated 30 June 2014 presented in this report have not been materially modified and are consistent with the 30 July 2014 release. Mr Neale Edwards has provided written consent approving the use of previously reported Mineral Resources in this report in the form and context in which they appear.

The information in this report that relates to the Mineral Resource for ML22934 Groundrush was previously disclosed on the 1 October 2018 to the ASX in the Tanami Gold NL 2018 Annual Report. It is based on information compiled Mr Brook Ekers, a Competent Person who is a full-time employee of Northern Star Resources Limited. Mr Ekers is a member of the Australian Institute of Geoscientists and has sufficient experience which is relevant to the style of mineralisation and type of deposit under consideration to qualify as a Competent Person as defined in the 2012 Edition of the Australasian Code for Reporting of Exploration Results, Mineral Resources and Ore Reserves (JORC Code). Mr Ekers previously provided consent for the inclusion in the 1 October 2018 report of the matters based on his information in the form and context in which they appeared.

The Company confirms that it is not aware of any new information or data that materially affects the Mineral Resources as reported on the 1 October 2018, and the assumptions and technical parameters underpinning the estimates in the 1 October 2018 report continue to apply and have not materially changed.

Mr Neale Edwards BSc (Hons), a Fellow of the Australian Institute of Geoscientists, who is a Director of Tanami Gold NL and has sufficient experience which is relevant to the style of mineralisation and type of deposit under consideration and to the activity which he is undertaking to qualify as Competent Person as defined in the 2012 Edition of the Australasian Code of Reporting for Exploration Results, Mineral Resources and Ore Reserves confirms that the form and context in which the Mineral Resources dated 1 October 2018 presented in this report have not been materially modified and are consistent with the 1 October 2018 release. Mr Neale Edwards has provided written consent approving the use of previously reported Mineral Resources in this report in the form and context in which they appear.

The information in this report that relates to Exploration Results for the Company's Central Tanami Project Joint Venture is based on information compiled by Mr Michael Mulroney, a Competent Person who is a Member of the Australasian Institute of Mining and Metallurgy and a full-time employee of Northern Star Resources Limited. Mr Mulroney has sufficient experience that is relevant to the styles of mineralisation and type of deposits under consideration and to the activity being undertaken to qualify as a Competent Person as defined in the 2012 Edition of the Australasian Code for Reporting of Exploration Results, Mineral Resources and Ore Reserves (2012 JORC Code). Mr Neale Edwards BSc (Hons), a Fellow of the Australian Institute of Geoscientists, who is a Director of Tanami Gold NL and has sufficient experience which is relevant to the style of mineralisation and type of deposit under consideration and to the activity which he is undertaking to qualify as Competent Person as defined in the 2012 JORC Code confirms that the form and context in which the Exploration Results are presented in this report have not been materially modified and are consistent with the information provided to the Company by Mr Mulroney. Mr Neale Edwards has provided written consent approving the use of the reported Exploration Results in this report in the form and context in which they appear.

FOR THE PERIOD ENDING 30 September 2021

Table 3: Schedule of Mineral Tenements - Northern Territory

Tenement	Name	Status	Interest at End of Quarter	Registered Holder
EL9843	Chapmans Hill	Granted	50%	Tanami (NT) Pty Ltd
EL10411	Tanami Downs North	Granted	50%	Tanami (NT) Pty Ltd
EL22061	Farrands Hill South	Granted	50%	Tanami (NT) Pty Ltd
EL22378	Question Mark Bore Far	Granted	50%	Tanami (NT) Pty Ltd
EL26925	Goanna 2	Granted	50%	Tanami (NT) Pty Ltd
EL26926	Black Hills 2	Granted	50%	Tanami (NT) Pty Ltd
EL28282	Suplejack	Granted	50%	Tanami (NT) Pty Ltd
EL28283	Goat Creek	Application	50%	Tanami (NT) Pty Ltd
EL28474	Rushmore	Granted	50%	Tanami (NT) Pty Ltd
ELA32149	Gamma East	Application	50%	Tanami (NT) Pty Ltd
ML22934	Groundrush	Granted	50%	Tanami (NT) Pty Ltd
MLS119	Reward	Granted	50%	Tanami (NT) Pty Ltd
MLS120	No.1 South	Granted	50%	Tanami (NT) Pty Ltd
MLS121	No.2 South	Granted	50%	Tanami (NT) Pty Ltd
MLS122	No.3 South	Granted	50%	Tanami (NT) Pty Ltd
MLS123	No.4 South	Granted	50%	Tanami (NT) Pty Ltd
MLS124	No.1 North	Granted	50%	Tanami (NT) Pty Ltd
MLS125	No.2 North	Granted	50%	Tanami (NT) Pty Ltd
MLS126	No.3 North	Granted	50%	Tanami (NT) Pty Ltd
MLS127	No.4 North	Granted	50%	Tanami (NT) Pty Ltd
MLS128	No.5 North	Granted	50%	Tanami (NT) Pty Ltd
MLS129	No.6 North	Granted	50%	Tanami (NT) Pty Ltd
MLS130	East Block	Granted	50%	Tanami (NT) Pty Ltd
MLS131	No. 5 South	Granted	50%	Tanami (NT) Pty Ltd
MLS132	No. 6 South	Granted	50%	Tanami (NT) Pty Ltd
MLS133	South East Block	Granted	50%	Tanami (NT) Pty Ltd
MLS153	Tanami Extended	Granted	50%	Tanami (NT) Pty Ltd
MLS167	Matilda	Granted	50%	Tanami (NT) Pty Ltd
MLS168	Enterprise	Granted	50%	Tanami (NT) Pty Ltd
MLS180	Molech	Granted	50%	Tanami (NT) Pty Ltd

Release authorised by the Board of Directors on 28 September 2021.

Appendix 5B

Mining exploration entity or oil and gas exploration entity quarterly cash flow report

Name of entity				
TANAMI GOLD NL				
ABN	Quarter ended ("current quarter")			
51 000 617 176	30 September 2021			

Consolidated statement of cash flows		Current quarter \$A'000	Year to date (3 months) \$A'000
1.	Cash flows from operating activities		
1.1	Receipts from customers	-	-
1.2	Payments for		
	(a) exploration & evaluation (if expensed)	-	-
	(b) development	-	-
	(c) production	-	-
	(d) staff costs ¹	-	-
	(e) administration and corporate costs	(298)	(298)
1.3	Dividends received	24	24
1.4	Interest received ²	21	21
1.5	Interest and other costs of finance paid	-	-
1.6	Income taxes paid	-	-
1.7	Government grants and tax incentives	-	-
1.8	Other (provide details if material)	-	-
1.9	Net cash from / (used in) operating activities	(253)	(253)

¹ Roles within the Company are performed by external consultants, these costs are captured in 1.2(e) ² The Company has its surplus funds invested in term deposit accounts.

2.	Са	sh flows from investing activities		
2.1	Pa	yments to acquire:		
	(a)	entities	-	-
	(b)	tenements	-	-
	(c)	property, plant and equipment	(4)	(4)
	(d)	exploration & evaluation (if capitalised)	-	-
	(e)	investments	-	-
	(f)	other non-current assets	-	-

Con	solidated statement of cash flows	Current quarter \$A'000	Year to date (3 months) \$A'000
2.2	Proceeds from the disposal of:		
	(a) entities	-	-
	(b) tenements	-	-
	(c) property, plant and equipment	-	-
	(d) investments	-	-
	(e) other non-current assets	-	-
2.3	Cash flows from loans to other entities	(5,000)	(5,000)
2.4	Dividends received (see note 3)	-	-
2.5	Other (provide details if material)		
	Proceeds from 10% sale of CTP	15,000	15,000
2.6	Net cash from / (used in) investing activities	9,996	9,996

3.	Cash flows from financing activities	
3.1	Proceeds from issues of equity securities (excluding convertible debt securities)	-
3.2	Proceeds from issue of convertible debt securities	-
3.3	Proceeds from exercise of options	-
3.4	Transaction costs related to issues of equity securities or convertible debt securities	-
3.5	Proceeds from borrowings	-
3.6	Repayment of borrowings	-
3.7	Transaction costs related to loans and borrowings	-
3.8	Dividends paid	-
3.9	Other (provide details if material)	-
3.10	Net cash from / (used in) financing activities	-

4.	Net increase / (decrease) in cash and cash equivalents for the period		
4.1	Cash and cash equivalents at beginning of period	28,318	28,318
4.2	Net cash from / (used in) operating activities (item 1.9 above)	(253)	(253)
4.3	Net cash from / (used in) investing activities (item 2.6 above)	9,996	9,996
4.4	Net cash from / (used in) financing activities (item 3.10 above)	-	-

Consolidated statement of cash flows		Current quarter \$A'000	Year to date (3 months) \$A'000
4.5	Effect of movement in exchange rates on cash held	-	-
4.6	Cash and cash equivalents at end of period	38,061	38,061

5.	Reconciliation of cash and cash equivalents at the end of the quarter (as shown in the consolidated statement of cash flows) to the related items in the accounts	Current quarter \$A'000	Previous quarter \$A'000
5.1	Bank balances	12,061	2,318
5.2	Call deposits	26,000	26,000
5.3	Bank overdrafts	-	-
5.4	Other (provide details)	-	-
5.5	Cash and cash equivalents at end of quarter (should equal item 4.6 above)	38,061	28,318

6.	Payments to related parties of the entity and their associates	Current quarter \$A'000
6.1	Aggregate amount of payments to related parties and their associates included in item 1 ³	99
6.2	Aggregate amount of payments to related parties and their associates included in item 2	-

Note: if any amounts are shown in items 6.1 or 6.2, your quarterly activity report must include a description of, and an explanation for, such payments

³ Non-executive Director fees paid to the Company's Directors of \$70k for the quarter. Chief Financial Officer fees paid to Dragon Mining Limited of \$25k for the quarter, a company with the same major shareholder.

7.	Financing facilities Note: the term "facility' includes all forms of financing arrangements available to the entity. Add notes as necessary for an understanding of the sources of finance available to the entity.	Total facility amount at quarter end \$A'000	Amount drawn at quarter end \$A'000
7.1	Loan facilities	-	-
7.2	Credit standby arrangements	-	-
7.3	Other (please specify)	-	-
7.4	Total financing facilities	-	-
7.5	Unused financing facilities available at qua	arter end	-
7.6	Include in the box below a description of each rate, maturity date and whether it is secured of	,	-

der, interest nancing facilities have been entered into or are proposed to be entered into after quarter end, include a note providing details of those facilities as well.

8.	Estimated cash available for future operating activities	\$A'000
8.1	Net cash from / (used in) operating activities (Item 1.9)	(253)
8.2	Capitalised exploration & evaluation (Item 2.1(d))	-
8.3	Total relevant outgoings (Item 8.1 + Item 8.2)	(253)
8.4	Cash and cash equivalents at quarter end (Item 4.6)	38,061
8.5	Unused finance facilities available at quarter end (Item 7.5)	-
8.6	Total available funding (Item 8.4 + Item 8.5)	38,061
8.7	Estimated quarters of funding available (Item 8.6 divided by Item 8.3)	150

8.8 If Item 8.7 is less than 2 guarters, please provide answers to the following guestions:

1. Does the entity expect that it will continue to have the current level of net operating cash flows for the time being and, if not, why not?

Answer: N/A

2. Has the entity taken any steps, or does it propose to take any steps, to raise further cash to fund its operations and, if so, what are those steps and how likely does it believe that they will be successful?

Answer: N/A

3. Does the entity expect to be able to continue its operations and to meet its business objectives and, if so, on what basis?

Answer: N/A

Compliance statement

- 1 This statement has been prepared in accordance with accounting standards and policies which comply with Listing Rule 19.11A.
- 2 This statement gives a true and fair view of the matters disclosed.

Date: 28 October 2021

Authorised by: Daniel Broughton Chief Financial Officer (Name of body or officer authorising release – see note 4)

Notes

- 1. This quarterly cash flow report and the accompanying activity report provide a basis for informing the market about the entity's activities for the past quarter, how they have been financed and the effect this has had on its cash position. An entity that wishes to disclose additional information over and above the minimum required under the Listing Rules is encouraged to do so.
- 2. If this quarterly cash flow report has been prepared in accordance with Australian Accounting Standards, the definitions in, and provisions of, AASB 6: Exploration for and Evaluation of Mineral Resources and AASB 107: Statement of Cash Flows apply to this report. If this quarterly cash flow report has been prepared in accordance with other accounting standards agreed by ASX pursuant to Listing Rule 19.11A, the corresponding equivalent standards apply to this report.
- 3. Dividends received may be classified either as cash flows from operating activities or cash flows from investing activities, depending on the accounting policy of the entity.
- 4. If this report has been authorised for release to the market by your board of directors, you can insert here: "By the board". If it has been authorised for release to the market by a committee of your board of directors, you can insert here: "By the [name of board committee – eg Audit and Risk Committee]". If it has been authorised for release to the market by a disclosure committee, you can insert here: "By the Disclosure Committee".
- 5. If this report has been authorised for release to the market by your board of directors and you wish to hold yourself out as complying with recommendation 4.2 of the ASX Corporate Governance Council's *Corporate Governance Principles and Recommendations*, the board should have received a declaration from its CEO and CFO that, in their opinion, the financial records of the entity have been properly maintained, that this report complies with the appropriate accounting standards and gives a true and fair view of the cash flows of the entity, and that their opinion has been formed on the basis of a sound system of risk management and internal control which is operating effectively.