

ASX/Media Announcement

21 June 2017

VE CONFERENCE PRESENTATION – GOLD COAST 2017

Thundelarra CEO Tony Lofthouse will deliver a presentation today Wednesday 21 June 2017 at the Vertical Events Gold Coast Investment Showcase being held at the Hilton in Surfers Paradise.

The presentation provides an update on the current interpretation and conceptual model for the formation of mineralisation at Garden Gully and an update on recent events at Red Bore.

Please view presentation below.

or alternatively on the Company's website: www.thundelarra.com.au

For Further Information Contact:

Mr Tony Lofthouse - Chief Executive Officer
+61 8 9389 6927

THUNDELARRA LIMITED Issued Shares: 426.5M ASX Code: THX

Thundelarra Liking the Look of Lydia Updates at Garden Gully and at Red Bore



Investment Rationale GOLD FOCUS

Garden Gully – shaping up as a new discovery

```
7m at 24.5 gpt Au at Lydia
80m at 1.9 gpt Au at Lydia
30m at 2.9 gpt Au at Lydia
7.1m at 23.5 gpt Au at Crown Prince
10.6m at 13.7 gpt Au at Crown Prince
```

- Strong management team experienced in discovery and transition to production
- > History of successes:
 - Yilgarn Star gold (1.4 Moz);
 - Great Central Mines (Plutonic 5.4 Moz) taken over;
 - UMC iron ore discovery taken over (by BHP);
 - Copernicus nickel;
 - Thunderball uranium.



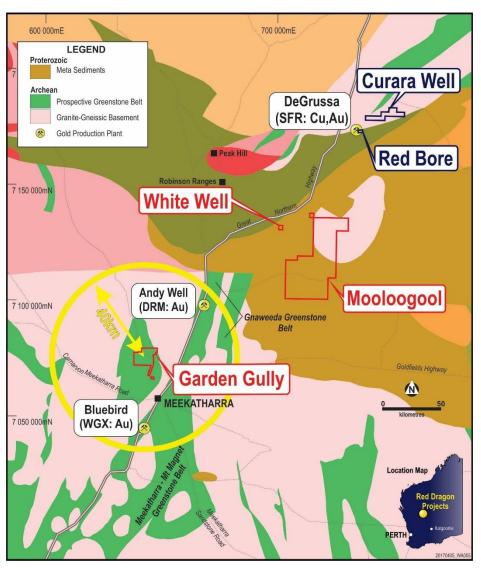
Why Thundelarra? Why now?

Actively aggressive explorer that puts money in the ground

- > Strong management team, relevant experience, record of success
- ~A\$1M cashburn for last 20 quarters: always >67% into the ground
- Clear strategic commodity focus: gold and copper
- Garden Gully shaping up as a major new gold discovery
- 13,721m RC and 788m DD there since May 2016
- Projects in active exploration areas, near plants hungry for ore
- Red Bore still offers potential DeGrussa VHMS repetitions
- ➤ New Sandfire JV: SFR to spend \$1.5M on exploration in 18 months
- A\$2M cash at 31 March 2017



Garden Gully at Meekatharra

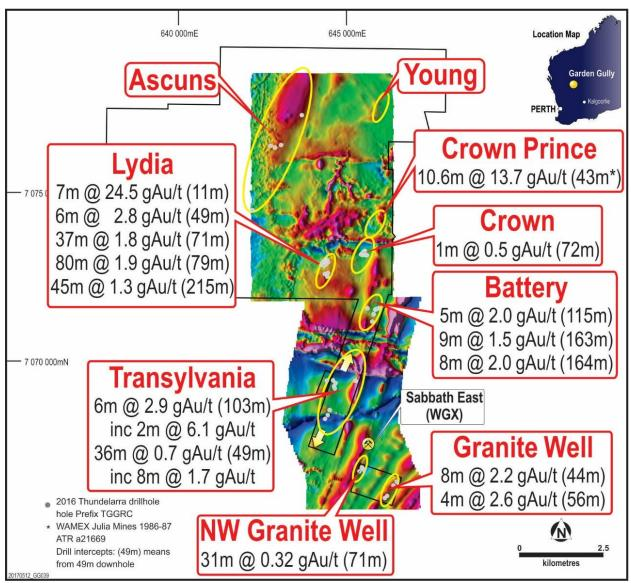


Garden Gully

- Close to two operating plants
- Andy Well 300ktpa (Doray: DRM)
- Bluebird 3.1Mtpa (Westgold: WGX)
- DRM and WGX actively exploring
- Garden Gully historic production21 koz at 21 gpt
- Interpreted as a standard Eastern
 Goldfields greenstone belt setting



Garden Gully Gold: spectacular intercepts





Visible gold in drill chips from Lydia:
7m at 24.5 gpt Au

Map shows selected drill intercepts from drilling to date



Multiple locations with gold mineralisation

```
7m at 24.5 gpt Au from 11m in TGGRC018
37m at 1.8 gpt Au from 71m in TGGRC026
  inc 12m at 4.0 gpt Au from 96m
80m at 1.9 gpt Au from 79m in TGGRC034
  inc 5m at 6.0 gpt Au from 81m
  and 16m at 3.8 gpt Au from 113m
45m at 1.3 gpt Au from 215m in TGGRC033
  inc 14m at 2.2 gpt Au from 216m
  and 15m at 1.6 gpt Au from 243m
 5m at 3.8 gpt Au from 97m in TGGRC073
30m at 2.9 gpt Au from 105m in TGGRC073
 8m at 2.9 gpt Au from 104m in TGGRC077
 6m at 2.9 apt Au from 103m in TGGRC022
 8m at 1.7 gpt Au from 69m in TGGRC024
5m at 2.0 gpt Au from 115m in TGGRC042
 9m at 1.5 qpt Au from 163m in TGGRC052
 4m at 3.3 gpt Au from 164m in TGGRC053
 8m at 2.2 gpt Au from 44m in TGGRC048
 4m at 2.6 qpt Au from 56m in TGGRC051
```

Colour code:

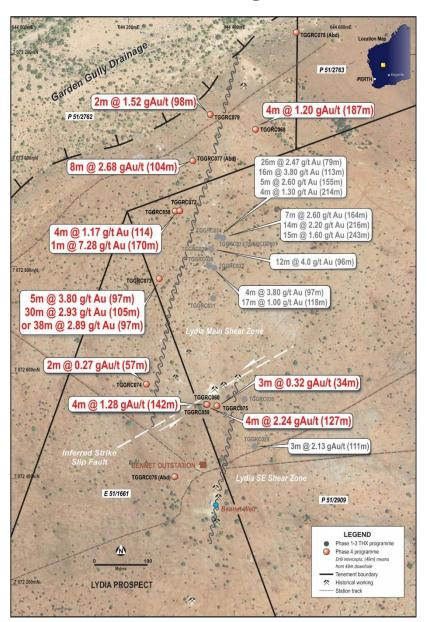
Lydia
Transylvania
Battery
Granite Well

Major mineralised system. True widths not yet known.

Current interpretation is of mineralised zones with high grade shoots. Phase 3 drilling established an orientation that will guide the Phase 4 follow up, especially at Lydia.



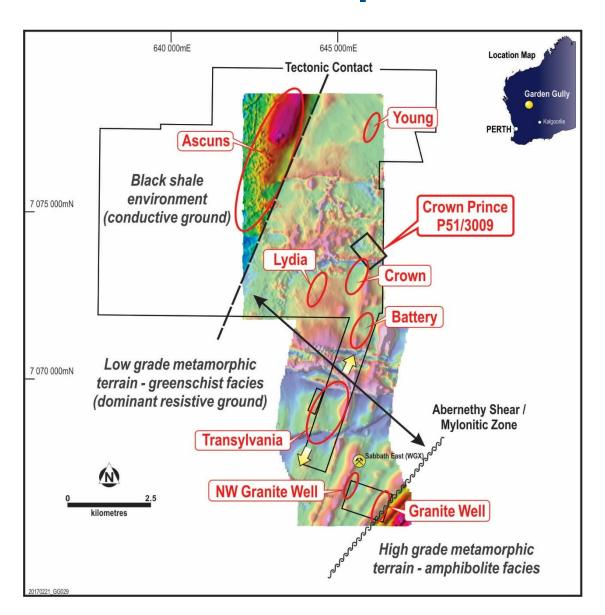
Garden Gully: results stacking up at Lydia



- ASX releases dated 03-Nov-16; 19-Jan-17; 08,
 13 and 24-Feb-17; and 02-Mar-17
- Historical interpretation: shear-hosted gold
- 7m at 24.5 gpt Au in TGGRC018 from 11m
- 80m at 1.9 gpt Au in TGGRC034 from 79m
- **38m at 2.9 gpt Au** in TGGRC073 from 97m
- 45m at 1.3 gpt Au in TGGRC033 from 215m
- Gold mineralisation present along the main
 Lydia shear zone for at least 500m
- Mineralisation to at least 240m vertical
- Main shoots plunge steeply to S-SW
- Open along strike and at depth



Crown Prince acquisition adds excitement



ASX 02 March 2017 Historical exploration in 1986-87 by Julia Mines. Diamond drill intercepts:

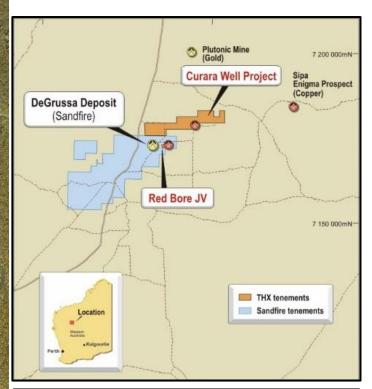
Hole	From (m)	Width (m)	Grade (gpt Au)
GGDH1	30.45	4.10	3.8
GGDH3	43.00	10.60	13.7
and	99.55	4.25	5.7
GGDH4	55.00	6.00	3.2
GGDH5	72.50	7.10	23.5
GGDH7	90.10	5.50	6.2
GGDH11	25.00	5.00	4.4

Source report: WAMEX ATR a21669 www.dmp.wa.gov.au

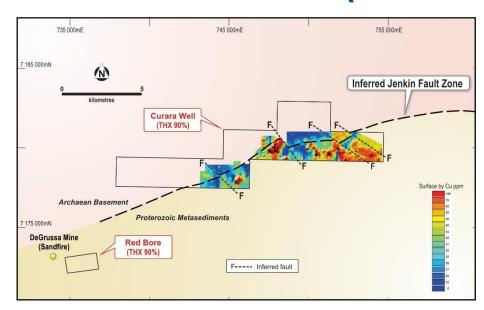
Work currently planned to start in July when licence is expected to be granted.



Murchison: Red Bore, Curara Well (each 90%)



If JV partner's pre-emptive right not exercised, SFR to explore vigorously after collating its own geophysical, drilling, geological, assay, and petrological data with THX's to identify targets to test.



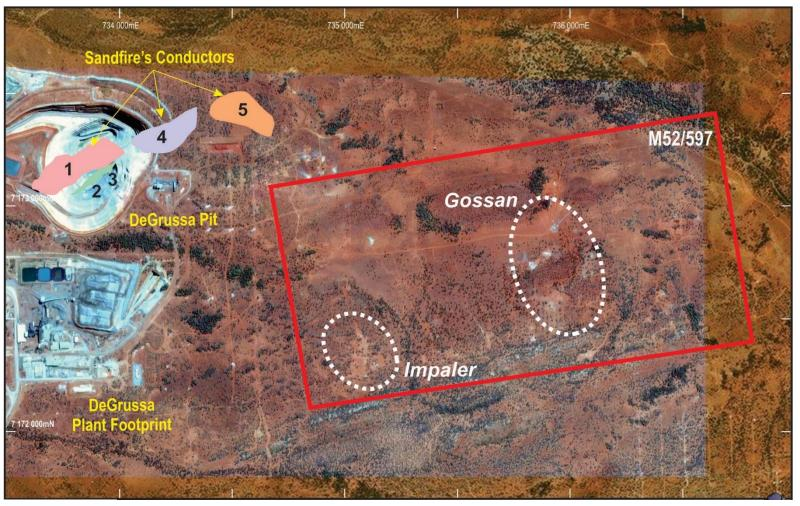
Red Bore – Gossan (14 July 2014)

DSO-grade chalcopyrite in drill core at 30m 7.05m @ 28.4% Cu, 1.3gpt Au, 32.2gpt Ag Sandfire JV (19 July 2017)

- \$1.5M in SFR shares and \$1.5M of exploration expenditure in 18 months
- 30,000t Cu resource for 75% interest
- THX free-carried



Red Bore: so close to DeGrussa

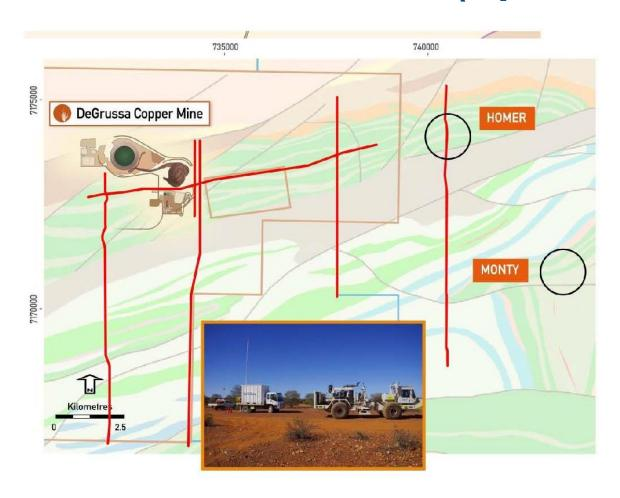








Sandfire: 3-D seismic (April 2015)



- 34km HiSeis seismic data acquisition program commenced April 2015 over DeGrussa Mine Corridor
- Key objective is to investigate if seismic surveying is suitable for direct detection of massive sulphides
- A unique approach of testing target specific receiver arrays and line design
- Seismic has proven to be a useful exploration tool in other global VMS camps
- Processing and interpretation of results underway

ANDFIRE RESOURCES NL - A QUALITY COPPER-GOLD PRODUCE!



Share Capital Structure

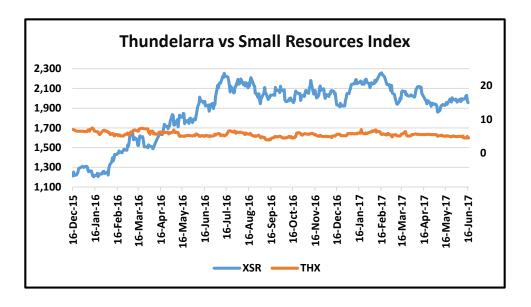
Listed on the Australian Stock Exchange: ticker THX.asx

 Fully paid shares Unquoted Options (various exercise prices from \$0.06 to \$0.10) 	426.5 million 34.0 million
Market capitalisation (at \$0.047 on 19 June 2017) Cash on hand (at 31 March 2017) SPP and Placement funds raised (July 2016) Equity investments (at 31 May 2017) Tranche 2 Hayes Creek sale (due by 31 October 2017)	\$ 20.0 million \$ 2.0 million \$ 4.3 million \$ 0.2 million \$ 0.9 million
 Top Shareholders (at 24 February 2017) Ragged Range Mining Pty Ltd Chin Nominees Pty Ltd Siat Yoon Chin 	13.0% 7.9% 4.3%
Top 20 Shareholders Board and Management	40% 16%



Recent price performance

Thundelarra has been a relatively liquid stock compared to many junior explorers. Price catalysts from active exploration programmes translate to share market action.



Further newsflow and price catalysts:
Garden Gully: assays from diamond drilling
and RC at Transylvania and Battery;
Lydia: follow-up to define resource;

Crown Prince: drilling once licence granted;

Red Bore: Sandfire to start exploration;

The lag behind ASX Small Resources index will correct with new positive gold results from Garden Gully, or from SFR exploration at Red Bore

18 Month Trading Statistics

(From 16 December 2015 to 16 June 2017)

Total shares traded: 158 million

Percentage of Issued Capital: 37%

Total value: A\$8.8 million

Average daily turnover: 0.41 million Average daily value: A\$22,300

12 month high-low A\$0.076 - A\$0.037



Disclaimer

This presentation has been prepared by Thundelarra Ltd ("Thundelarra") and contains background information about Thundelarra and its related entities current at the date of this presentation. The presentation is in summary form and does not purport to be complete or all-inclusive. It is for information purposes only. The material herein does not constitute an invitation, solicitation, recommendation or an offer to purchase or subscribe for securities in any jurisdiction. Recipients should conduct their own investigations and their own analysis to satisfy themselves as to the accuracy, completeness and relevance of the information, statements and opinions contained in this presentation and should consult their own business, legal and/or financial advisers when making any investment decision or any decision to purchase any securities in Thundelarra.

Thundelarra makes no representation or warranty, express or implied as to the accuracy, adequacy or completeness of any of the information in this presentation. To the fullest extent permissible by law, Thundelarra Ltd, its officers, employees, agents and advisers expressly disclaim liability for any loss or damage which may be suffered by any person through the use or reliance on anything contained in or omitted from this presentation. Certain information in this presentation refers to the intentions of Thundelarra, but these are not intended to be forecasts, forward-looking statements, or statements about future matters for the purposes of the Corporations Act or any other applicable law. The occurrence of events in the future are subject to risks, uncertainties and other factors that may cause Thundelarra's actual results, performance or achievements to differ from those referred to in this presentation. Thundelarra, its officers, its employees, its agents and its advisers do not give any assurance or guarantee that actual results and events will not differ from Thundelarra's expectations.



Competent Person Statement

The details contained in this report that pertain to Exploration Results, Mineral Resources or Ore Reserves, are based upon, and fairly represent, information and supporting documentation compiled by Mr Costica Vieru, a Member of the Australian Institute of Geoscientists and a full-time employee of the Company. Mr Vieru has sufficient experience which is relevant to the style(s) of mineralisation and type(s) of deposit under consideration and to the activity which he is undertaking to qualify as a Competent Person as defined in the 2012 edition of the "Australasian Code for Reporting of Exploration Results, Mineral Resources and Ore Reserves" (JORC Code 2012).

The information in this presentation that relates to exploration data disclosed under the JORC Code 2012 was reported in full in various ASX announcements released in 2014; 2015; 29 March; 26 April; 6, 7, 13, 14 September; 3 November; 9, 16, 19 December 2016; 19 January; 08, 13, 24 February; 02 March; 12 May; 19, 20 June 2017. No information has materially changed since it was last announced. Additional exploration data from the Allamber project were prepared and first disclosed under the JORC Code 2004. Any such data / results presented herein but not updated to comply with the JORC Code 2012 are because the information has not materially changed since it was originally reported.

Mr Vieru consents to the inclusion in this report of the matters based upon the information in the form and context in which it appears.

Contact Details

Registered Office

Suite 8, Level 1 PO Box 7363
186 Hampden Road Cloisters Square
NEDLANDS WA 6009 PERTH WA 6850

Telephone: +618 9389 6927 Facsimile: +618 9389 5593

Email: info@thundelarra.com.au www.thundelarra.com

Listed on the Australian Stock Exchange: Code THX

For further information contact:

Tony Lofthouse – Chief Executive Officer

tony.lofthouse@thundelarra.com.au

