

Q2 FY25 Results

3 February 2025

Presented by: Andre Labuschagne





Disclaimer

This investor presentation has been prepared by Aeris Resources Limited ("Aeris" or the "Company"). By attending an investor presentation or briefing, or accepting, accessing or reviewing this presentation, you acknowledge and agree to the terms set out below.

SUMMARY INFORMATION

This presentation is for information purposes only and should be read in conjunction with the most recent financial reports and other documents lodged by Aeris with the Australian Securities Exchange ("ASX") in connection with its continuous disclosure obligations. This presentation does not purport to contain all of the information that an investor should consider when making an investment decision nor does it contain all of the information which would be required in a product disclosure statement or prospectus prepared in accordance with the requirements of the Corporations Act.

No reliance should be placed on the information or opinions contained in this presentation, which are provided as at the date of this presentation (unless otherwise stated) and to the maximum extent permitted by law, Aeris has no obligation to update the information contained in this presentation. An investment in securities is subject to known and unknown risks, some of which are beyond the control of Aeris. Investors should consult with their own legal, tax, business and/or financial advisors in connection with any acquisition of securities.

FINANCIAL INFORMATION

All financial information set out in this presentation is expressed in Australian Dollars unless stated otherwise. Investors should be aware that certain financial measures included in this presentation are "non-IFRS financial information" under ASIC Regulatory Guide 230: "Disclosing non-IFRS financial information" published by ASIC and also "Non-GAAP financial measures" within the meaning of Regulation G under the US Securities Exchange Act of 1934 and are not recognised under the AAS or IFRS. Aeris believes the non-IFRS financial information and non-GAAP financial measures provide useful information to users in measuring the financial performance and condition of Aeris.

However, investors should note that the non-IFRS financial information and non-GAAP financial measures do not have standardised meanings prescribed by AAS or IFRS. Therefore, the non-IFRS financial information is not a measure of financial performance, liquidity or value under the IFRS and may not be comparable to similarly titled measures presented by other entities, nor should the information be construed as an alternative to other financial measures determined in accordance with AAS or IFRS. Investors are cautioned, therefore, not to place undue reliance on any non-IFRS financial information included in this presentation.

FUTURE PERFORMANCE AND FORWARD-LOOKING STATEMENTS

This presentation contains certain 'forward-looking' statements, opinions and estimates, which are based on assumptions and contingencies that are subject to change without notice and involve known and unknown risks and uncertainties beyond the control of Aeris and its officers. This includes statements about market and industry trends, which are based on interpretations of current market conditions.

Indications of, and guidance on, future earnings and financial position and performance are forward-looking statements. As are statements containing the words "expect", "anticipate", "estimate", "intend", "believe", "guidance", "should", "could", "may", "will", "predict", "plan" and other similar expressions.

Forward-looking statements are based on information available to Aeris as at the date of this presentation and should not be relied upon as an indication or guarantee of future performance. Except as required by law or regulation (including the ASX Listing Rules), none of Aeris, its representatives or advisers undertakes any obligation to provide any additional or updated information whether as a result of a change in expectations or assumptions, new information, future events or results or otherwise.

Investors are strongly cautioned against placing undue reliance on forward-looking statements, especially considering the current economic climate and significant volatility, uncertainty and disruption caused by recent world events such as the COVID-19 pandemic and international hostilities and associated economic changes.

DISCLAIMER

To the maximum extent permitted by law, Aeris and each of its respective related bodies corporate, shareholders and affiliates, and each of their respective officers, directors, partners, employees, representatives, affiliates, agents, consultants and advisers (each a "Limited Party"):

- expressly disclaim any and all responsibility and liability (including, without limitation, any liability arising from fault, negligence or negligent misstatement) for any direct, indirect, consequential or contingent loss or damage arising from this presentation or reliance on anything contained in or omitted from it or otherwise arising in connection with this presentation;
- disclaim any obligations or undertaking to release any updates or revisions to the information in this presentation and;
- do not make any representation or warranty, express or implied, as to
 the accuracy, reliability, completeness or fairness of the information,
 opinions and conclusions contained in this presentation or that this
 presentation contains all material information about Aeris or the
 Transaction or that a prospective investor or purchaser may require in
 evaluating a possible investment in Aeris or acquisition of shares in
 Aeris, or likelihood of fulfilment of any forward-looking statement or
 any event or results expressed or implied in any forward-looking
 statement.

Disclaimer

NO NEW INFORMATION STATEMENT

This presentation refers to Exploration Results, estimates of Mineral Resources and Ore Reserves contained in the Group Mineral Resource and Ore Reserve Statement as at 31 December 2023 which was announced on 17 June 2024 (2024 MROR Group Statement) and prior market announcements released by Aeris, (Prior Reports). The Prior Reports are footnote referenced in this presentation and available from: https://www.aerisresources.com.au/investor.

Aeris confirms that it is not aware of any new information or data that materially affects the information included in the Prior Reports and, in the case of Exploration Results, estimates of Mineral Resources or Ore Reserves, that all material assumptions and technical parameters underpinning the results or estimates in the Prior Reports continue to apply and have not materially changed. Aeris confirms that the form and context in which the Competent Person's findings are presented in this document have not been materially modified from the Prior Reports.

NOT FOR DISTRIBUTION OR RELEASE IN THE UNITED STATES

This Presentation does not constitute an offer to sell, or the solicitation of an offer to buy, any securities in the United States. The securities referred to in this Presentation have not been, and will not be, registered under the US Securities Act of 1933 (the "US Securities Act") or the securities laws of any state or other jurisdiction of the United States, and may not be offered or sold, directly or indirectly, to any person in the United States or to any person acting for the account or benefit of a person in the United States unless they have been registered under the US Securities Act (which Aeris has no obligation to do or to procure) or are offered or sold pursuant to an exemption from, or in a transaction not subject to, the registration requirements of the US Securities Act and any applicable securities laws of any state or other jurisdiction of the United States.



Key points for Q2 FY25

Solid production and improved costs at the group level

Consistent group copper equivalent production of 10.2kt

Costs well managed with reduced AISC of A\$4.93/lb Cu eq

Cash and receivables at end of quarter of \$33.0M with cash flow from operations increasing from \$25.4M to \$33.2M Q on Q

Cracow gold production of 12.2koz, continues to perform better than plan and remains on track for annual guidance Lower production of 3.9kt Cu from Tritton impacted by operational challenges that have now been addressed, with the operation still forecast to meet annual guidance

Significantly improved production from Mt Colin of 1.9kt Cu at low AISC of A\$2.84/lb

Jaguar restart scenario presented to the Board delivering attractive metrics – advancing studies to feasibility level

Constellation 70-hole resource definition drilling completed with updated Mineral Resource Estimate targeted for the March quarter²

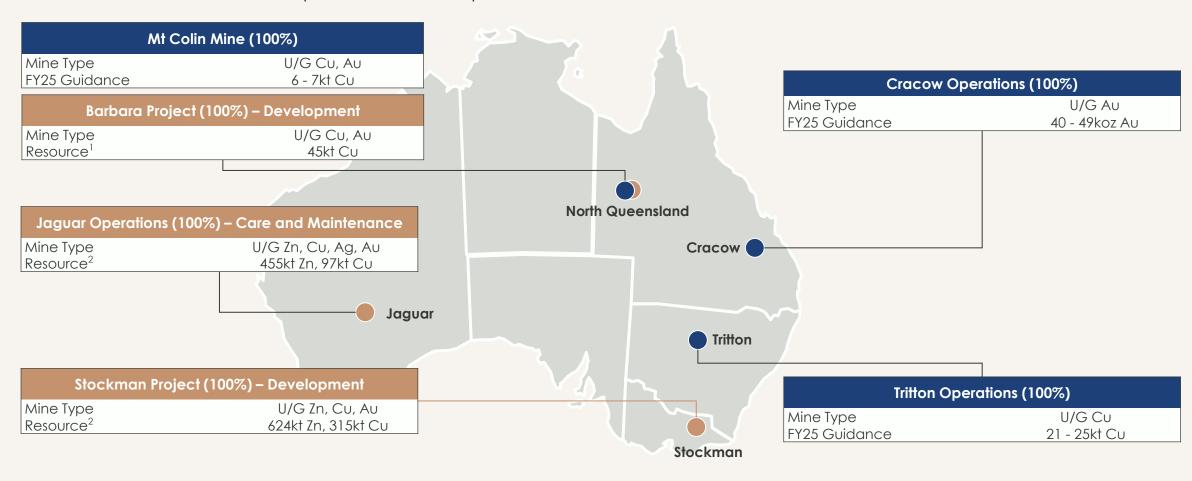
ANZ facility renewed to July 2025 to facilitate refinancing process and strategic initiatives

Refer to ASX release "Quarterly Activities Report – December 2024", 31 January 2025 for production detail. CuEq = ((Cu Produced x Cu \$/t) + (Au Produced x Au \$/oz) + (Ag Produced x Ag \$/oz)) / (Cu \$/t) Commodity prices: U\$\$9,193/t Cu, U\$\$2,663/oz Au and U\$\$31/oz Ag

^{2.} Refer to ASX release "Constellation Project Update", 22 January 2025

Aeris Resources

Australian mid-tier, base and precious metals producer



^{1.} Refer to ASX Announcement "Barbara Mineral Resource Update" released on 28 June 2023. MRE comprises Indicated resource of 1.98Mt at 2.0% Cu, 0.2g/t Au, 3.3g/t Ag and Inferred resource of 0.26Mt at 1.8% Cu, 0.1g/t Au, 3.5g/t Ag

^{2.} See Appendix for Mineral Resource tables and ASX announcement "Group Mineral Resource and Ore Reserve Statement" released on 17 June 2024

Tritton

NSW



Q2 results

Tritton production temporarily impacted but still on track for annual guidance

Copper production of 3.9kt at AISC of \$6.75/lb, impacted by operational issues

Labour availability, dewatering at Tritton Deeps and delays to the paste fill plant at Budgerygar have since been addressed

Improved second half forecast with stronger underground production and addition of open pit ore from Murrawombie

Operation remains on track for annual guidance

70-hole resource definition drilling program completed at Constellation – updated Mineral Resource Estimate targeted for March quarter¹

Production Summary	Unit	Sep 24 Qtr	Dec 24 Qtr	FY25 YTD	FY25 Guidance
Copper Produced	kt	5.0	3.9	8.8	21 - 25
Gold Produced	koz	1.5	1.1	2.6	7 - 9
Silver Produced	koz	43.9	35.2	79.1	200 - 240
Cost Summary					
Mining	A\$M	27.4	24.9	52.3	105 - 128
Processing	A\$M	7.4	7.8	15.2	29 - 36
Site G&A	A\$M	5.2	6.5	11.7	21 - 25
TC/RCs	A\$M	4.2	3.4	7.6	13 - 16
Product Handling	A\$M	3.7	3.2	6.8	14 - 17
Sustaining Capital	A\$M	11.5	14.8	26.3	51 - 63
Growth Capital	A\$M	2.7	4.0	6.7	37 - 45
Exploration	A\$M	0.5	0.2	0.7	1 - 2

^{1.} Refer to ASX release "Constellation Project Update", 22 January 2025

Constellation

70-hole resource definition drill program complete

Drill results correlating well with modelled copper lodes within both the main zone and stand-up zone

Assays received for a further 23 holes during the quarter including:

TAKD133 3.40m @ 15.20% Cu, 3.83g/t Au, 45.5g/t Ag	TAKD133	3.40m @ 15.20% Cu, 3.83g/t Au, 45.5g/t Ag ¹
---	---------	--

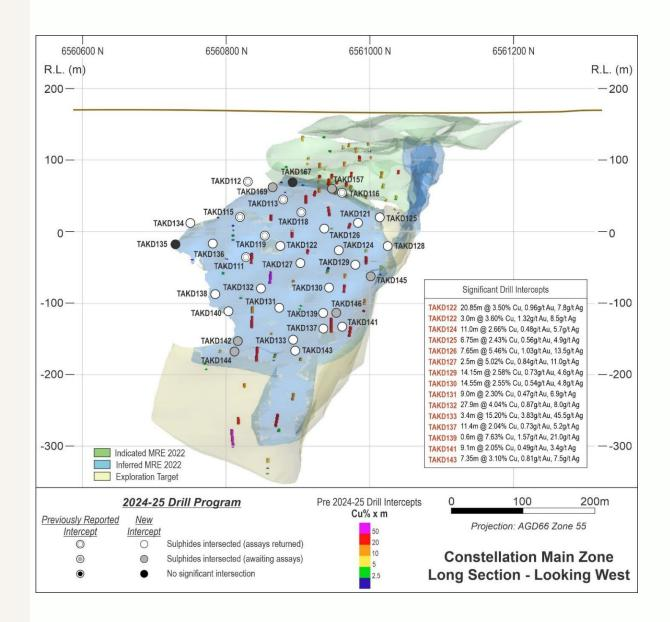
TAKD126 7.65m @ 5.46% Cu, 1.03g/t Au, 13.5g/t Ag¹

TAKD127 2.50m @ 5.02% Cu, 0.84g/t Au, 11.0g/t Ag¹

TAKD132 27.90m @ 4.04% Cu, 0.87g/t Au, 8.0g/t Ag¹

Mineral Resource update targeted for Q3


We are Aeris



^{1.} Drill hole true widths are between 60% and 85% of reported interval lengths. Refer to ASX release Constellation Project Update, 22 January 2025

Cracow

Queensland



Q2 results

Another strong quarter

Strong gold production ahead of plan continues with 12.2koz produced at AISC of \$2,488/oz

Cracow generating free cash flow significantly above budget at current gold prices

Cracow remains on track to achieve the upper end of production guidance


Reprocessing seismic data to define new drill targets in the Western Vein Field and assess greenfields targets¹

Production Summary	Unit	Sep 24 Qtr	Dec 24 Qtr	FY25 YTD	FY25 Guidance
Gold Produced	koz	12.9	12.2	25.1	40 - 49
Gold Sold	koz	12.6	12.4	25.0	
Cost Summary					
Mining	A\$M	14.0	14.5	28.5	57 - 70
Processing	A\$M	6.5	6.6	13.0	24 - 30
Site G&A	A\$M	2.7	2.8	5.4	11 - 13
Sustaining Capital	A\$M	3.6	4.6	8.2	13 - 16
Growth Capital	A\$M	0.0	0.0	0.0	0 - 1
Exploration	A\$M	2.0	1.2	3.2	3 - 4

^{1.} Refer to ASX release "Quarterly Activities Report - December 2024", 31 January 2025

Mt Colin

North Queensland



Q2 results

Greatly improved performance from Mt Colin

Mining at Mt Colin was completed in November 2024

Processing results for the quarter improved significantly with metallurgical recovery up from 62.3% to 85.1%

Mill feed grades up from 1.57% Cu to 2.11% Cu

Copper production of 1.9kt at improved AISC of A\$2.84/lb

Final stockpiles of mined ore to be processed by February

Options for divestment of North Queensland assets are being considered

Production Summary	Unit	Sep 24 Qtr	Dec 24 Qtr	FY25 YTD	FY25 Guidance
Copper Produced	kt	1.0	1.9	2.9	6 - 7
Gold Produced	koz	0.8	1.8	2.5	3 - 4
Cost Summary					
Mining	A\$M	7.6	5.5	13.2	10 - 12
Processing	A\$M	7.7	4.8	12.5	16 - 19
Site G&A	A\$M	1.3	1.6	2.9	3 - 4
TC/RCs	A\$M	0.7	1.3	2.0	4 - 5
Product Handling	A\$M	0.8	1.6	2.4	5 - 6
Sustaining Capital	A\$M	0.0	0.0	0.0	0
Growth	A\$M	0.2	0.2	0.4	1 - 3
Exploration	A\$M	0.1	0.0	0.1	0 - 1

Jaguar

Western Australia



Q2 activities

Advancing restart studies to full feasibility

Operation on care and maintenance with costs of \$2.3M for the quarter

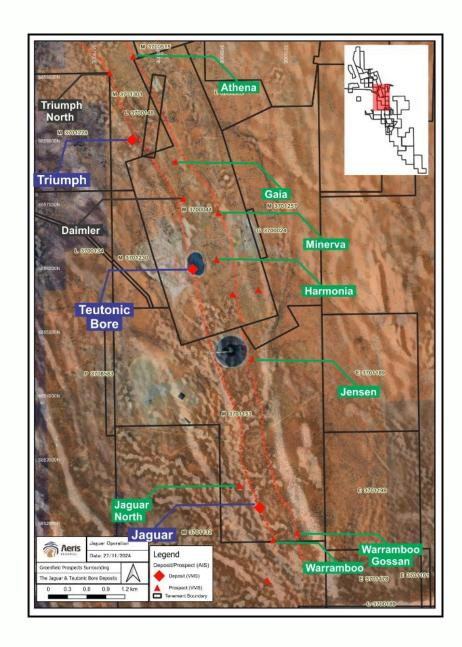
Restart plan presented to board – delivers attractive potential economics

Restart based on known resources at Bentley¹ with development out to the high-grade Turbo lens

Some mill and infrastructure upgrades required

Advancing to feasibility level for release to the market, targeting Q4

Geological review completed during the quarter, identifying base metal targets for further exploration



Stockman Project

Victoria



Q2 activities

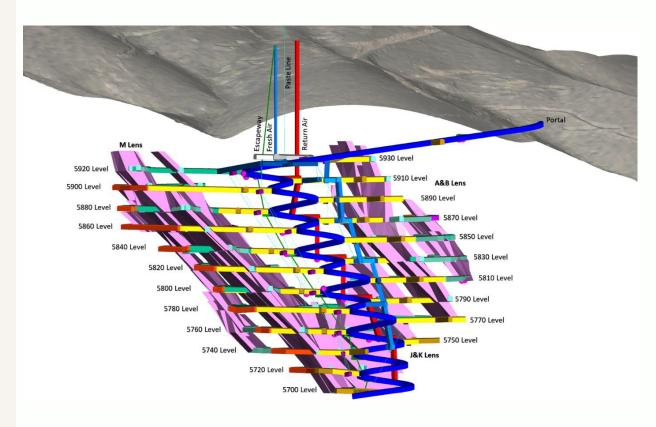
Feasibility study progressing

Detailed metallurgical flotation test work underway

Will inform plant design parameters and Albion product qualities

Engineering design for integrating the modified flotation plant at the mine site and downstream Albion processing plant awarded

We are Aeris



Currawong mine design

Corporate

Closing cash and receivables of \$33.0 million with cash of \$26.4 million

Cash balance excludes additional \$15 million restricted cash applied to environmental bonding

Cash flow from operations increased to \$33.2 million on stronger commodity prices

Debt position of \$40 million unchanged

ANZ facility renewed to July 2025 to facilitate refinancing process and strategic initiatives

(A\$ Million)	Sep 2024	Dec 2024
	QTR	QTR
Closing cash	25.5	26.4
Receivables		
Mt Colin	3.6	0.3
Cracow	0.0	0.1
Tritton	10.0	6.2
Useable Cash and Receivables	39.1	33.0



Focus for next quarter

Improved production from Tritton	Processing of final stockpiles at Mt Colin
Commencement of Murrawombie pit cut back	Review of divestment options for North Queensland
Constellation Mineral Resource update	Advancing Jaguar feasibility level study
Maintaining strong cash flow generation from Cracow	Completion of refinancing

Aeris Resources

Australian mid-tier, base and precious metals producer



3 producing operations



3 development / re-start projects



Highly prospective for further discoveries



FY25 production guidance of 40-48kt Cu eq1



Substantial copper metal inventory



Excellent platform for growth



Formula: CuEq = ((Cu Produced x Cu / t) + (Au Produced x Au / oz) + (Ag Produced x Ag / oz)) / (Cu \$/t) Assumed commodity prices are US\$9,620/t Cu, US\$2,341/oz Au and US\$29.43/oz Ag Aeris Resources confirms that it is the Company's opinion that all the elements included in the metal equivalents calculation have a reasonable potential to be recovered and sold.

^{1.} Copper Equivalent (CuEq) values – Requirements under the JORC Code



Appendix



FY25 guidance

Group		FY25 Guidance	FY24 Actual
Production			
Copper	kt	27 – 32	27.2
Gold	koz	50 - 62	55.3
Silver	koz	200 - 240	240.4
Copper equivalent ¹	kt	40 - 48	42.0
Operating Costs			
Mining	\$M	172 - 210	204.6
Processing	\$M	69 - 85	91.1
Site G&A	\$M	35 - 42	44.6
TC/RCs	\$M	17 - 21	25.4
Product handling	\$M	19 - 23	22.4
Care and maintenance ²	\$M	3 - 5	n/a
Capital Costs			
Sustaining	\$M	64 - 79	74.7
Growth	\$M	38 - 49	21.5
Exploration	\$M	5 - 8	8.8
Projects	\$M	1 - 2	2.5

1.	Copper Equivalent (CuEq) values –	Requirements	under th	e JORC	Code
	Formula: CuEa - I/Cu Produ	LOOK V CIL	\$ /+1 + / A Droc	lucod v	11. \$ /07	+ / A ~

Formula: CuEq = ((Cu Produced x Cu \$/t) + (Au Produced x Au \$/oz) + (Ag Produced x Ag \$/oz)) / (Cu \$/t) Assumed commodity prices are U\$\$9,620/t Cu, U\$\$2,341/oz Au and U\$\$29.43/oz Ag

Aeris Resources confirms that it is the Company's opinion that all the elements included in the metal equivalents calculation have a reasonable potential to be recovered and sold.

2. Includes Jaguar and Mt Colin post completion of mining

Tritton		FY25 Guidance	FY24 Actual
Production			
Copper	kt	21 - 25	19.7
Gold	koz	7 - 9	4.9
Silver	koz	200 - 240	156
Operating Costs			
Mining	\$M	105 - 128	104.9
Processing	\$M	29 - 36	30.7
Site G&A	\$M	21 - 25	19.9
TC/RCs	\$M	13 - 16	18.3
Product handling	\$M	14 - 17	14.8
Capital Costs			
Sustaining	\$M	51 - 63	57.2
Growth	\$M	37 - 45	5.4
Exploration	\$M	1 -2	1.8

FY25 guidance

Cracow		FY25 Guidance	FY24 Actual
Production			
Gold	koz	40 - 49	45.7
Operating Costs			
Mining	\$M	57 - 70	51.3
Processing	\$M	24 - 30	25.6
Site G&A	\$M	11 - 13	11.7
Capital Costs			
Sustaining	\$M	13 - 16	14.8
Growth	\$M	0 - 1	16.0
Exploration	\$M	3 - 4	4.9

North Queensland		FY25 Guidance	FY24 Actual
Production			
Copper	k†	6 -7	6.8
Gold	koz	3 - 4	4.3
Operating Costs			
Mining	\$M	10 - 12	36.7
Processing	\$M	16 - 19	25.2
Site G&A	\$M	3 - 4	5.5
TC/RCs	\$M	4 - 5	5.0
Product handling	\$M	5 - 6	5.5
Capital Costs			
Sustaining	\$M	0 - 0	(0.1)
Growth	\$M	1 - 3	0.0
Exploration	\$M	0 - 1	0.9



Group Mineral Resources

PROJECT	CATEGORY	TONNES ('000)		GRAD	E			CONTAINED	METAL	
Base Metals			% Cu	% Zn	g/t Au	g/t Ag	kt Cu	kt Zn	koz Au	koz Ag
Tritton	Measured	1,300	1.0	-	0.1	3	13	-	4	120
	Indicated -	11,200	1.4	-	0.3	4	145	-	91	1,280
	Inferred	10,000	1.7	-	0.3	4	183	-	137	1,440
	Total	22,500	1.5	-	0.3	4	342	-	232	2,840
Jaguar	Measured	500	1.6	5.0	0.3	63	8	25	4	1,030
	Indicated -	3,400	1.3	7.6	0.5	75	45	256	51	8,170
	Inferred -	4,000	1.2	4.0	0.5	56	47	161	68	7,270
	Total	7,900	1.3	5.6	0.5	65	100	442	123	16,460
North Queensland	Measured	300	2.8	-	0.6	-	9	-	6	-
	Indicated -	2,200	2.0	-	0.2	3	44	-	13	210
	Inferred	600	2.0	-	0.1	2	11	-	2	30
	Total	3,100	2.1	-	0.2	2	65	-	21	240
Stockman	Measured	-	-	-	-	-	-	-	-	-
	Indicated	13,400	2.1	4.2	1.0	37	288	561	420	16,000
	Inferred	2,400	1.1	2.6	1.5	32	27	62	117	2,440
	Total	15,800	2.0	4.0	1.1	36	315	623	537	18,450
Grand Total		49,300	1.7	2.2	0.6	24	882	1,065	913	37,990
GOLD										
Cracow	Measured	400	-	-	3.9	3	-	-	52	39
	Indicated -	2,100	-	-	3.4	4	-	-	259	249
	Inferred	2,400	-	-	2.9	4	-	-	208	376
	Grand Total	4,900	-	-	3.4	4	-	-	519	664

Group Ore Reserves

PROJECT	CATEGORY	TONNES ('000)	GRADE				CONTAINED METAL			
Base Metals			% Cu	% Zn	g/t Au	g/t Ag	kt Cu	kt Zn	koz Au	koz Ag
Tritton	Proved	5	1.8	-	-	-	0.1	-	-	-
	Probable	2,790	1.5	-	0.3	5	41	-	23	451
	Total	2,790	1.5	-	0.3	5	41	-	23	451
Jaguar	Proved	90	1.4	8.7	0.8	74	1	8	2	225
	Probable	1,060	1.4	8.3	0.6	45	16	87	21	1,534
	Total	1,150	1.5	8.3	0.6	48	17	95	23	1,759
North Queensland	Proved	90	2.4	-	0.5	-	2	-	1	_
	Probable	80	2.1	-	0.4	-	2	-	1	-
	Total	170	2.3	-	0.4	-	2	-	2	-
Stockman	Proved		-	-	-	-	-	-	-	_
	Probable	9,640	1.9	4.3	1.0	36	183	413	318	11,409
	Total	9,640	1.9	4.3	1.0	36	183	413	318	11,409
Grand Total		13,750	1.8	3.7	0.8	30	245	508	367	13,619
Gold										
Cracow	Proved	100	-	-	3.5	-	-	-	12	_
	Probable	250	-	-	3.4	-	-	-	28	_
	Grand Total	360	-	-	3.4	-	-	-	39	_