



INTRODUCTION TO MINERAL RESOURCES



World's largest crushing contractor



Leading pit-to-port mining services provider



World's top 5 lithium miner with joint ownership of the largest hard rock lithium deposit

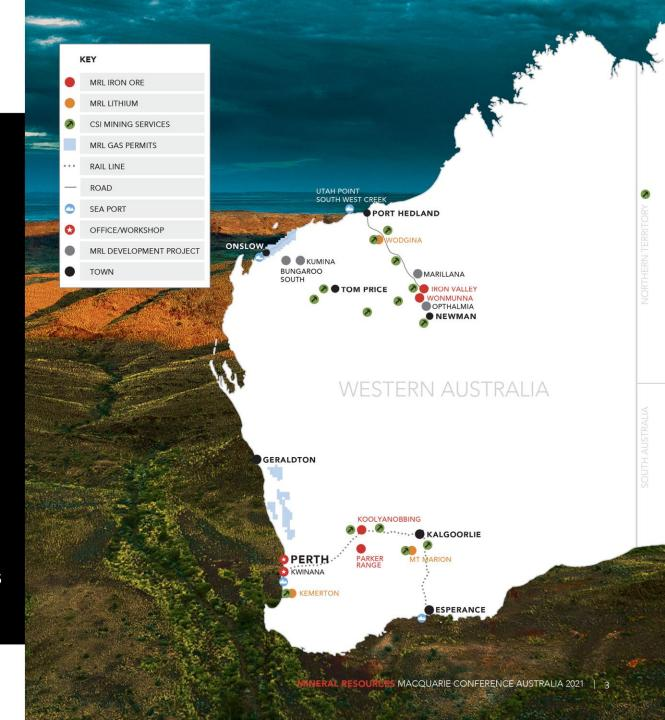


Australia's 5th largest iron ore producer



Major holder of highly prospective gas permits






OUR BUSINESS 4 CORE PILLARS







MINING SERVICES

- Construction
- Mining
- Crushing
- Processing
- Infrastructure
- Logistics
- Accommodation

COMMODITIES

Iron Ore

- Yilgarn Hub
- Utah Point Hub
- Ashburton Hub
- South West Creek Hub

Lithium

- Mt Marion
- Wodgina
- Kemerton

INNOVATION

Proprietary

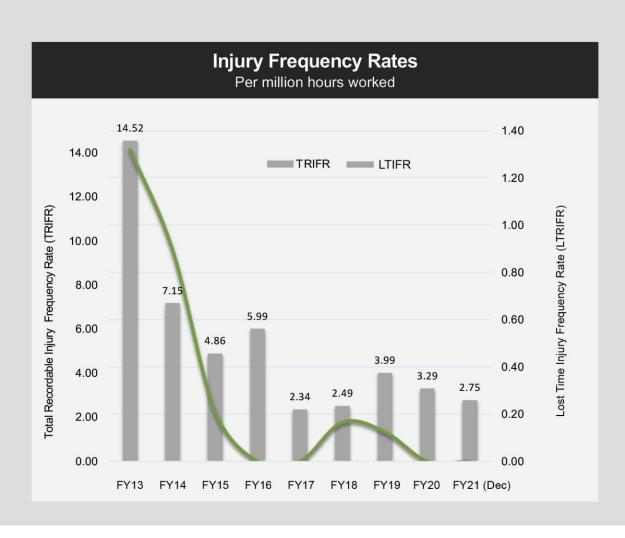
- Transhippers
- 300 tonne road trains
- Next Gen modular crushing plants
 - Next Gen I 5 to 8Mtpa
 - Next Gen 2 15Mtpa
- Carbon fibre screens

ENERGY

- Transitioning to lower cost greener energy sources
- Largest acreage holder in Perth Basin
- Carnarvon Basin JV
- Design, own and operate power stations
- Long term energy security



SAFETY OF OUR PEOPLE



2.75 TRIFR1

0.00 LTI1

4,400+ Employees and Contractors²

Apprentices

Trainees/Graduates



Lost Time Injury Frequency Rate calculation measures the number of lost time injuries per million hours work as at 31 December 2020.

OUR PEOPLE WELLBEING

OUR AIM IS TO SEND PEOPLE HOME BETTER THAN WHEN THEY CAME TO WORK

- Physically safe
- Mentally well
- Nutritionally healthy

MENTAL HEALTH FOCUS


- Health and Wellbeing Advisors on site
- Full time Psychologist on staff

IMPROVING WORK ENVIRONMENTS THROUGH

- New head office Platinum v2 WELL rating
- Resort style accommodation to replace mining camps
- Best quality camp food, with highest catering budget in industry
- Facilities to occupy our people in a positive way gym, wellness centre

INDUSTRY-LEADING COVID-19 RESPONSE

- Gold-standard, world-class testing facilities
- 60 resource companies over 100,000 tests

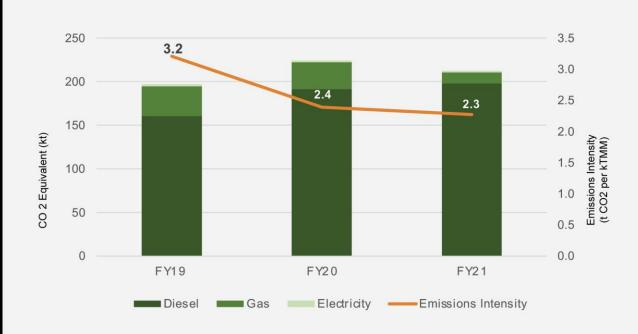




SUSTAINABILITY PERFORMANCE

- MRL is committed to Net Zero Emissions by 2050
- We are focused on eliminating diesel usage and are working on a range of alternative fuels to achieve Net Zero Emissions sooner than 2050
- We will develop a roadmap and provide updates in our 2021 Sustainability Report
- We are working on a range of alternative fuel sources including:
 - Natural Gas
 - LNG
 - Solar and wind power

GREENHOUSE GAS (GHG) EMISSIONS¹



OUR STRATEGY IS TO CONTROL OUR ENERGY INPUTS
AND TARGET NET ZERO EMISSIONS BY 2050



1H21 FINANCIAL PERFORMANCE SUMMARY





\$1.5bn Revenue ↑55% on 1H20



23.4% ROIC After Tax



\$516m Operating Cash Flow¹ **↑**\$303m on 1H20



\$763m **EBITDA** (underlying) ↑131% on 1H20

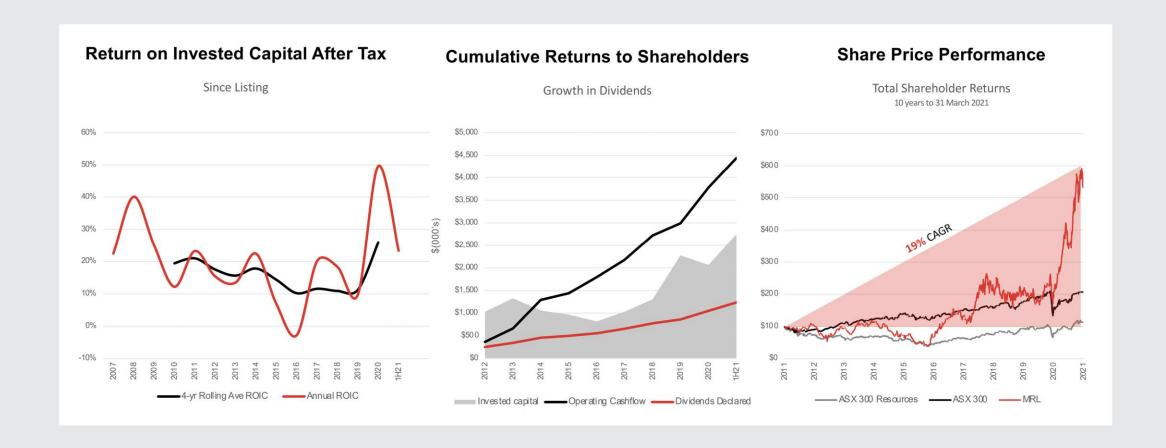


\$1.1bn Ċash **↓**\$193m on 1H20



\$351m Capex

VALUE CREATION **OUTCOMES**





GROWTH STRATEGY OVERVIEW **NEXT 5 YEARS**

MINING SERVICES Significant growth – more than double

IRON ORE Increase from 20 to 90Mtpa

LITHIUM Convert all spodumene to hydroxide

ENERGY Pursue natural gas exploration and development

INNOVATION Monetise opportunities





MINING SERVICES **NEXT 5 YEARS**



- Grow crushing contracts with external mining companies
- Build, own and and operate stranded iron ore projects
- Develop and own supply chain infrastructure
 - Ports
 - Transhipping
 - Private haul roads with 300 tonne trucks
 - Resort style camp accommodation
- Grow the Next Gen 2 business model internationally



COMMODITIES IRON ORE **NEXT 5 YEARS**

YILGARN HUB

- Finalising 10 year mine plan
- Bring on Parker Range and Mt Richardson

UTAH POINT HUB

- Develop 10 year mine plan
- Iron Valley
- Ramp up Wonmunna
- Develop Lamb Creek and Wedge

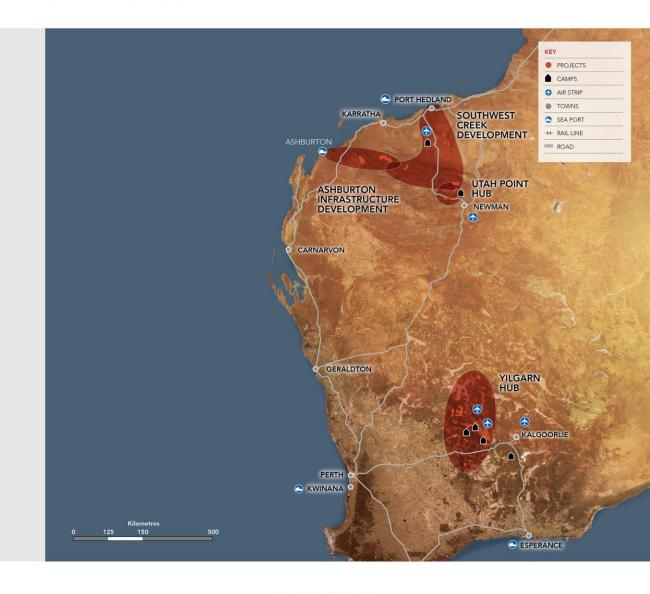
ASHBURTON HUB

- Construction ready August 2021 2 year build
- 30Mtpa

SOUTH WEST CREEK

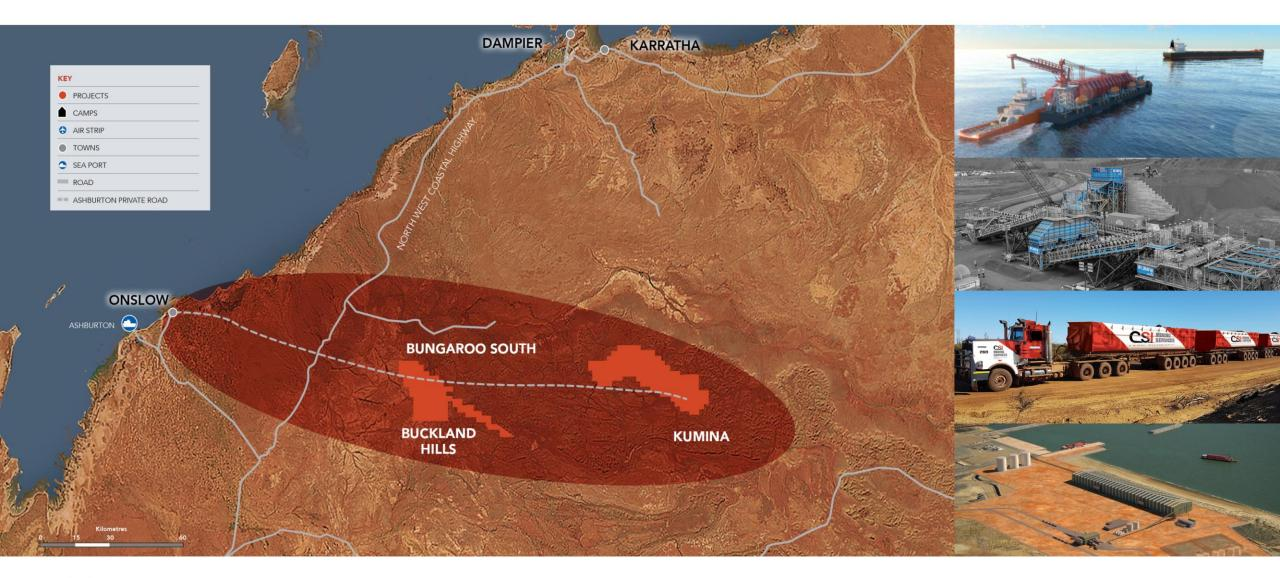
- Awaiting approvals Berths 3 and 4
- 50Mtpa
- Marillana and Opthalmia

 ready to develop



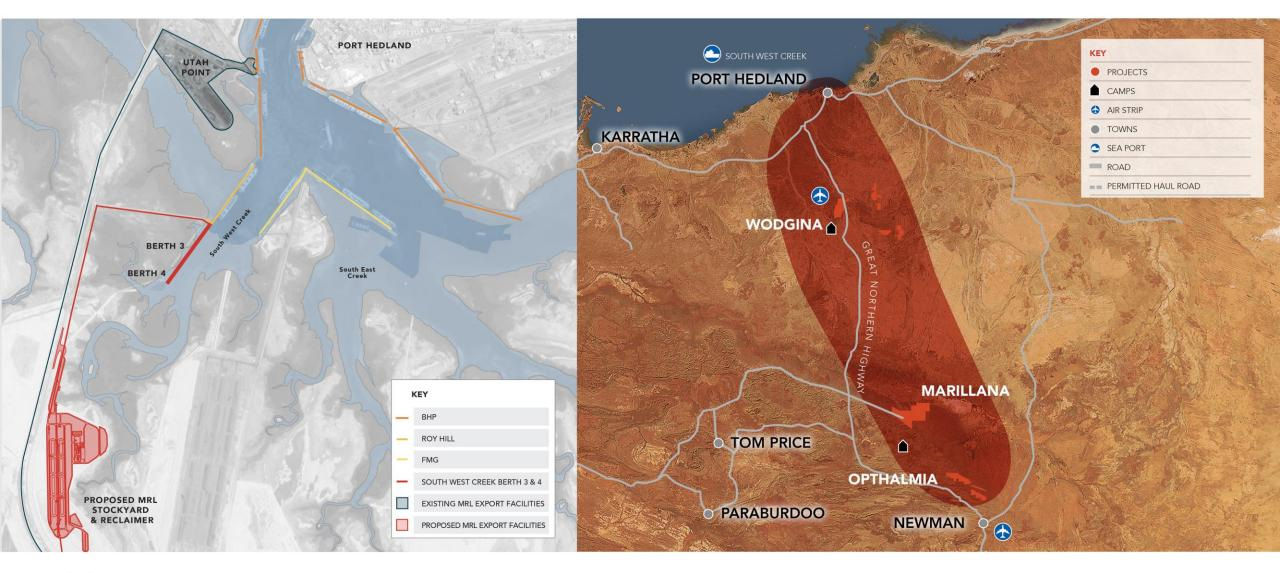


ASHBURTON HUB





SOUTH WEST CREEK HUB





COMMODITIES LITHIUM **NEXT 3 YEARS**

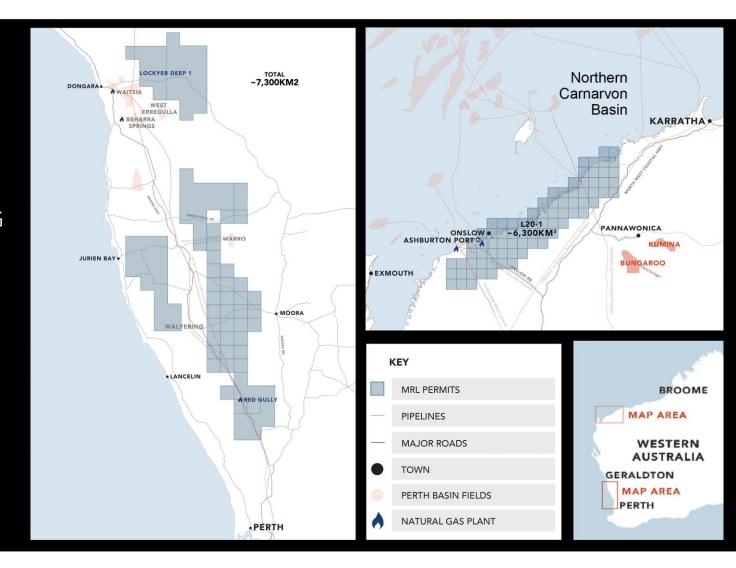


- Consistent Mt Marion production
- Wodgina restarted
- Kemerton lithium hydroxide plant ramp up to full production 2022
- Convert all spodumene to lithium hydroxide



ENERGY NEXT 3 YEARS

- Find gas to provide energy security for MRL
- Develop lower emissions natural gas and LNG
- Largest Perth Basin acreage holder
- Northern Carnarvon Basin JV
- One well in next 6 months
- Two wells each year





INNOVATION









NEXT GEN PLANT

- MRL design and IP
- 5Mtpa Modules
- Rapid deployment
- Plug and play
- Remote operations capability
- Displace higher cost fixed plants

ROAD TRAINS

- MRL design
- Operating in Yilgarn
- Capacity of 300t each
- Trailers manufactured in Perth
- Leading edge safety features
- Low operating cost
- Lower emissions
- Lower capital cost than rail
- Automation potential

TRANSHIPPERS

- MRL design
- Articulated tug and barge
- Fully enclosed and dust free
- Self-discharging
- Capacity 8Mtpa each
- Loading capesize vessels
- Lower capital cost port solution

CARBON FIBRE SCREENS

- MRL design and IP
- Reduced weight
- Zero corrosion
- Reduced cost
- Quick to market
- Longer life



KEY TAKE-AWAYS





MRL'S CONSISTENTLY **STRONG PERFORMANCE** HAS DELIVERED A SOLID TRACK RECORD OF SHAREHOLDER RETURNS.



GLOSSARY

1H, 2H, FY First half, second half, full year

\$ Australian dollar

US\$ United States dollar

CAGR Compound annual growth rate

CFR Cost and freight rate

CFR cost Operating costs of mining, processing, rail/road

haulage, port, freight and royalties, including

mining infrastructure service agreements with MRL Group entities, direct administration costs, and

apportionment of corporate and centralised overheads

dmt Dry metric tonnes

EBIT Earnings before interest and tax

EBITDA Earnings before interest, tax, depreciation and

amortisation

EPS Earnings per share

Gross debt Total borrowings and finance lease liabilities

Gross gearing Gross debt / (gross debt + equity)

K Thousand

M Million

Net debt / (cash) Gross debt less cash and cash equivalents

NPAT Net profit after tax

PBT Profit before tax

pcp Prior corresponding period

ROIC Return on invested capital

T or t Wet metric tonnes unless otherwise stated

TMM Total Material Mined

TRIFR Total Recordable Injury Frequency Rate per million hours

worked

TSR Total Shareholder Return being CAGR in gain from change

in share price plus dividends paid

Underlying EBIT / EBITDA adjusted for impact of one-off,

/ EBITDA non-cash gains or losses,

adjusted for impact of one-off, non-cash gains or losses,

and profit on the Wodgina sale

Underlying NPAT NPAT adjusted for after tax impact of one-off, non-cash

gains or losses

wmt Wet metric tonnes



DISCLAIMER

"This presentation has been prepared by Mineral Resources Limited ("MRL" or "the Company") and should be read with the "2021 Financial Year – Half Year Results" announced on 10 February 2021.

This presentation should not be considered as an offer or invitation to subscribe for or purchase any securities in the Company or as an inducement to make an offer or invitation with respect to those securities. No agreement to subscribe for securities in the Company will be entered into on the basis of this presentation.

This presentation contains forecasts and forward looking information including statements about growth opportunities and targets; management plans and objectives; production forecasts and targets; the expected timing for commencing new projects and the anticipated life of projects.

These forward-looking statements are based on expectations as at the date of this presentation. Forward looking statements are not a guarantee of future performance as they involve risks, uncertainties and other factors, many of which are beyond the Company's control, and may cause results to be different from statements in this presentation. The Company cautions against reliance on any forward-looking statements or guidance, particularly in the current economic climate and the uncertainty due to COVID-19.

You should not act or refrain from acting in reliance on this presentation material. You should not put undue reliance on forward-looking statements. This overview of MRL does not purport to be all inclusive or to contain all information which its recipients may require in order to make an informed assessment of the Company or its future prospects. You should conduct your own investigation and perform your own analysis in order to satisfy yourself as to the accuracy and completeness of the information, statements and opinions contained in this presentation before making any investment decision.

The Company makes no representation, assurance or guarantee as to the accuracy or likelihood or fulfilment of any forward-looking statement or any outcomes expressed or implied in any forward-looking statement. To the fullest extent permitted by law, MRL and its affiliates and their respective officers, directors, employees and agents, accept no responsibility for any information provided in this presentation, including any forward looking information and disclaim any liability whatsoever (including for negligence) for any loss howsoever arising from any use of this presentation or reliance on anything contained in or omitted from it or otherwise arising in connection with this. In addition, except as required by applicable laws, MRL accepts no responsibility to update any person regarding any inaccuracy, omission or change in information in this presentation or any other information made available to a person, nor any obligation to furnish the person with any further information.







INVESTOR RELATIONS

James Bruce Head of Investor Relations

T: +61 8 9329 3706

E: james.bruce@mrl.com.au

OFFICE: 1 Sleat Road, Applecross, WA 6153

POSTAL: PO Locked Bag 3, Canning Bridge LPO, Applecross, WA 6153

P +61 8 9329 3600

F +61 8 9329 3601

www.mrl.com.au

ASX MIN