

PROJECT PHOENIX

HICKORY-1
INITIAL SUMMARY
OF RESULTS AND
FORWARD PLAN

APRIL 2023





DISCLAIMER

This presentation ("Presentation") has been prepared 88 Energy Limited (the "Company" or "88 Energy") solely for informational meetings relating to it and is being delivered for information purposes only to a limited number of persons. By attending the meeting where this Presentation is made, or by reading the presentation slides, you agree to be bound by the following limitations.

This Presentation is being supplied to you solely for your information. The Presentation does not purport to contain all information that a prospective investor may require. While the information contained herein has been prepared in good faith neither the Company nor its respective shareholders, directors, officers, agents, employees, or advisors give, has given or has authority to give, any representations or warranties (express or implied) as to, or in relation to, the accuracy, reliability or completeness of the information in this Presentation, or any revision thereof, or of any other written or oral information made or to be made available to any interested party or its advisers (all such information is not to be relied upon for any purpose whatsoever. In furnishing this Presentation, neither the Company or its respective shareholders, directors, officers, agents, employees or advisers undertakes or agree to any obligation to provide the recipient with access to any additional information or to update this Presentation or to correct any inaccuracies in, or omissions from, this Presentation which may become apparent.

This Presentation is confidential and is made available strictly on the basis that it will not be photocopied, reproduced, redistributed or disclosed, in whole or in part, to any other person at any time, nor its contents disclosed or used for any purpose, without the prior written consent of the Company.

The information contained in this Presentation should not be assumed to have been updated at any time subsequent to the date shown on the cover hereof. The distribution of this Presentation does not constitute a representation by any person that such information will be updated at any time after the date of this Presentation.

The information contained herein is intended for information purposes only and is neither an offering document nor for public distribution and are not intended to be, nor should they be construed to be, investment advice or a recommendation by 88 Energy or any of its shareholders, directors, officers, agents, employees or advisors. Each party to whom this Presentation is made available must make its own independent assessment of the Company after making such investigations and taking such advice as may be deemed necessary. In particular, any estimates or projections or opinions contained herein necessarily involve significant elements of subjective judgment, analysis and assumption and each recipient should satisfy itself in relation to such matters. No representation or warranty, express or implied, is made as to the fairness, accuracy, completeness or correctness of the information, opinions and conclusions contained in this Presentation. Any recommendations, forecasts, projections or other forward-looking statements regarding the purchase or sale of 88 Energy's securities may change without notice.

All statements contained herein that are not clearly historical in nature are forward-looking. Forward-looking statements may be identified by use of forward-looking words, such as "expects", "estimates", "plans", "assumes", "anticipates", "opinions", "forecasts", "projections", "guidance", "may", "could", "will", "potential", "intend", "should", "predict" (or the negative thereof) or other statements that are not statements of fact. Similarly, forward-looking statements in this Presentation include, but are not limited to, anticipated developments of 88 Energy's drilling projects and the timing thereof, capital investment levels and the allocation thereof, pipeline capacity, government royalty rates, reserve and resources estimates, the level of expenditures for compliance with environmental regulations, site restoration costs including abandonment and reclamation costs, exploration plans, acquisition and disposition plans including farm out plans, net cash flows, geographic expansion and plans for seismic surveys. Drilling wells is speculative, often involving significant costs that may be more than estimated and may not result in any discoveries. In addition, please note that statements relating to "reserves" or "reserves" or

These statements are only predictions. Actual events or results may differ materially. Although 88 Energy believes the expectations reflected in such forward-looking statements are reasonable, it can give no assurance that such expectations will be realized.

These statements are subject to certain risks and uncertainties and may be based on assumptions that could cause actual results to differ materially from those anticipated or implied in the forward-looking statements. New factors emerge from time to time and 88 Energy cannot assess the potential impact of any such factor on its activities or the extent to which any factors, may cause actual future results to differ materially from those contained in any forward-looking statement.

Statements contained in this Presentation regarding past trends or activities should not be taken as a representation that such trends or activities will continue in the future. These forward-looking statements are made as of the date hereof. Each of 88 Energy and its respective shareholders, directors, officers, agents, employees or advisers disclaim any intent or obligation to update publicly any forward-looking statements, whether as a result of new information, future events or results or otherwise, except as required by law or by any appropriate regulatory authority. Nothing in this Presentation or in documents referred to in it should be considered as a profit forecast and 88 Energy's forward-looking statements are expressly qualified in their entirety by this cautionary statement.

Past performance of the Company or its securities cannot be relied on as a guide to future performance. This Presentation does not constitute, or form part of or contain any invitation or offer to any person to underwrite, subscribe for, otherwise acquire, or dispose of any securities in the Company or advise persons to do so in any jurisdiction, nor shall it, or any part of it, form the basis of or be relied on in connection with or act as an inducement to enter into any contract or commitment therefore. This Presentation does not constitute a recommendation regarding the securities of the Company. No reliance may be placed for any purpose whatsoever on the information or opinions contained in this Presentation or on its completeness and no liability whatsoever is accepted for any loss howsoever arising from any use of this Presentation or its contents or otherwise in connection therewith. The Company and its respective directors, officers, employees, agents, representatives and/ or advisers shall not be responsible for any costs or expenses incurred by any recipient of this Presentation in connection with the appraisal or investigation of any information contained herein and/ or for any other costs and expenses incurred by such recipient.

The delivery or distribution of this Presentation in or to persons in certain jurisdictions may be restricted by law and persons into whose possession this Presentation comes should inform themselves about, and observe, any such restrictions. Any failure to comply with these restrictions may constitute a violation of the laws of the relevant jurisdiction.

This Presentation is for information purposes only and shall not constitute an offer to buy, sell, issue or acquire, or the solicitation of an offer to buy, sell, issue or acquire, any securities. By attending this Presentation (or by accepting a copy of this Presentation and not immediately returning it), the recipient represents and warrants that it is a person to whom this Presentation may be delivered or distributed without a violation of the laws of any relevant jurisdiction. This Presentation is not to be disclosed to any other person or used for any other purpose and any other person who receives this Presentation should not rely or act upon it.

Pursuant to the requirements of the ASX Listing Rules Chapter 5 and the AIM Rules for Companies, the technical information and resource reporting contained in this Presentation was prepared by, or under the supervision of, Dr Stephen Staley, who is a Non Executive Director of the Company Dr Staley has more than 35 years' experience in the petroleum industry, is a Fellow of the Geological Society of London, and a qualified Geologist Geophysicist who has sufficient experience that is relevant to the style and nature of the oil prospects under consideration and to the activities discussed in this document Dr Staley has reviewed the information and supporting documentation referred to in this Presentation and considers the prospective resource estimates to be fairly represented and consents to its release in the form and context in which it appears His academic qualifications and industry memberships appear on the Company's website and both comply with the criteria for " under clause 3 1 of the Valmin Code 2015 Terminology and standards adopted by the Society of Petroleum Engineers "Petroleum Resources Management System" have been applied in producing this document.

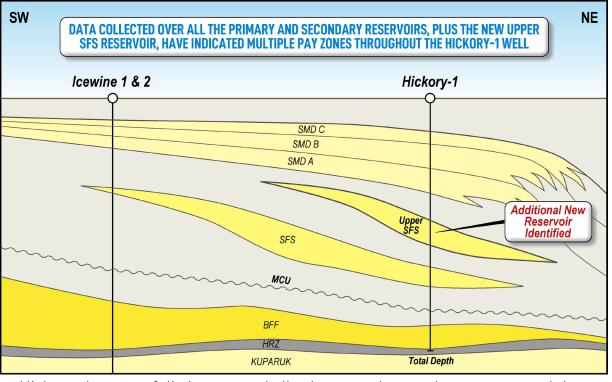
88E confirms that it is not aware of any new information or data that materially affects the information included in the previous market announcement and, in the case of estimates of prospective resources or reserves, that all material assumptions and technical parameters underpinning the estimates in the previous market announcement continue to apply and have not materially changed.

PROJECT PHOENIX PRE-DRILL RESOURCE ESTIMATES

PROJECT PHOENIX NORTH SLOPE ALASKA

Unrisked Net Entitlement to 88E^{1,6} Prospective Oil Resources (MMstb)^{4,5} Prospects (Probabilistic Method) Best (2U) High (3U) COS3 Low (1U) Mean Shelf Margin Delta (SMD A, B & C) 81% 140 326 145 Slope Fan System (SFS) 50% 84 217 89 Basin Floor Fan (BFF) 75 341 930 358 50% Kuparuk (KUP) 24 56 98 56 72% **Prospects Total** 647² 167 621 1,570

- 1. These pre-drilling resources estimates are net to 88 Energy and have been calculated using a 75.227% working interest and a 16.5% royalty.
- 2. The unrisked means, which have been arithmetically summed, are not representative of expected total from the prospects and implies a success case in all reservoir intervals. 88 Energy cautions that the arithmetically summed 1U estimate may be a conservative estimate and the arithmetically summed 3U estimate may be optimistic when compared to a statistical aggregation of probability distributions.
- 3. COS represents the geological chance of success as assessed by 88 Energy and reviewed and endorsed by LKA.
- Prospects are subject to a phase risk (oil vs gas). The pre-drilling chance of oil has been assessed as 100% for all targets except for the Kuparuk Formation which has been assessed as 70%. Phase risk has not been applied to the unrisked numbers.
- 5. The Prospective Resources have not been adjusted for the chance of development. Quantifying the chance of development (COD) requires consideration of both economic and other contingencies, such as legal, regulatory, market access, political, social license, internal and external approvals and commitment to project finance and development timing. As many of these factors are outside the knowledge of LKA they must be used with caution.
- 6. Please refer to ASX announcement dated 23 August 2022 for further details in relation to the prospective resources estimate and associated risking with Phoenix.
- 7. It should be noted that the prospective resources were calculated prior to the drilling of Hickory-1.



- Hickory-1 successfully intersected all primary and secondary targets, and the newly identified Upper SFS reservoir, prior to TD within the HRZ (to preserve hole conditions)
- Newly identified Upper SFS reservoir not previously intersected in Project Phoenix. Work commenced to define the lateral extents of this exciting prospect and its resource potential
- Project Phoenix prospective resource estimates to be updated post the drilling of Hickory-1, which is expected to be completed in the second half of 2023.

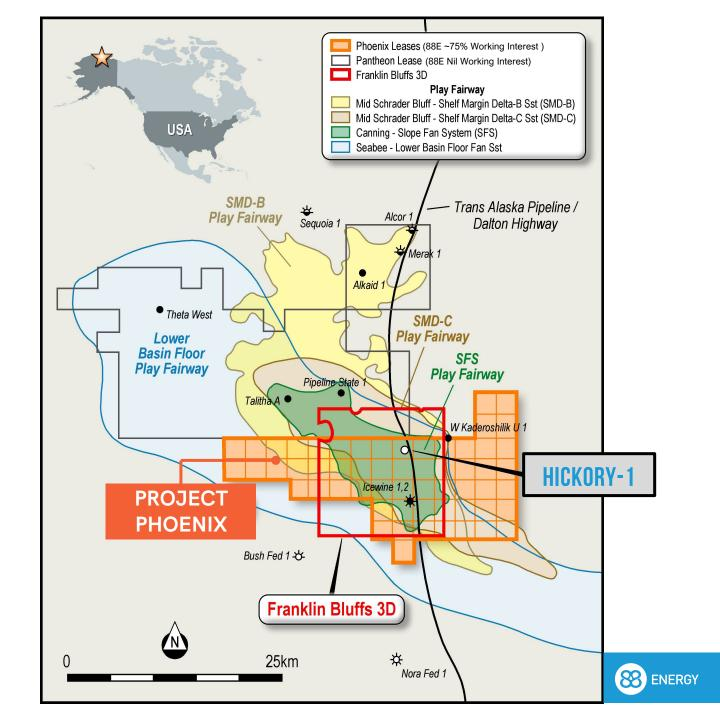


PROJECT PHOENIX



HICKORY-1 SUMMARY

- I. PETROPHYSICAL INTERPRETATION CONFIRMED PRESENCE
 OF MULTIPLE HYDROCARBON BEARING PAY ZONES ACROSS
 ALL PRE-DRILL TARGETS, IN ADDITION TO IDENTIFICATION
 OF THE NEW UPPER SFS RESERVOIR.
- II. ESTIMATED NET PAY CALCULATED FROM WIRELINE DATA OF APPROXIMATELY 450 FEET OVER ALL PAY ZONES (GROSS PAY ESTIMATED TO BE OVER 2,000 FEET).
- III. AVERAGE TOTAL POROSITY ACROSS ALL PAY ZONES OF 912%, INCLUDING KEY ZONES IDENTIFIED FOR POTENTIAL
 TESTING IN THE UPPER AND LOWER SFS WITH BETWEEN
 11-16% TOTAL POROSITY.
- IV. PRE-DRILL EXPECTATIONS MET OR EXCEEDED ON RESERVOIR QUALITY (HIGHER THAN EXPECTED POROSITY IN SFS AND BFF) AND THICKNESS (HIGHER TOTAL GROSS RESERVOIR, TOTAL NET RESERVOIR AND TOTAL NET PAY).



HICKORY-1 DATA INDICATES MULTIPLE ZONES OF INTEREST TO BE TESTED

Multiple hydrocarbon bearing pay zones identified across all pre-drill targets and the new Upper SFS

PRE-DRILL ASSESSMENT UNRISKED NET ENTITLEMENT TO 88E ² PROSPECTIVE OIL RESOURCES (MMSTB) ^{3,4}					POST-DRILL INITIAL OBSERVATIONS HICKORY-1			
Prospects (Probabilistic)	Best (2U) ⁵	COS ¹	AVO anomaly	Oil recovery from offset wells	Shows ⁶	Estimated Gross / Net Pay	Porosity Range (Average / High)	Sample image of florescence in cuttings
Shelf Margin Delta (SMD A, B & C)	140	81%	Strong	Talitha A		~540ft / ~95ft	~10.5% / ~12%	4
Upper Slope Fan System (Upper SFS)	New reservoir – to be assessed	-	Moderate	Not previously intersected	~	~360ft / ~80ft	~10.5% / ~16%	
Lower Slope Fan System (SFS)	84	50%	Subtle	Alkaid-1 and Talitha A		~380ft / ~120ft	~10.5% / ~14%	
Basin Floor Fan (BFF)	341	50%	Not detected	Theta West	/	~325ft / ~160ft	~9.5% / ~12%	
Kuparuk (KUP)	56	72%	Subtle	Talitha A	To be drilled and tested at a future date ⁷			

^{1.} COS represents the geological chance of success as assessed by 88 Energy and reviewed and endorsed by Lee Keeling & Associates, Inc (LKA).

^{2.88} Energy net resources have been calculated using a 75.227% working interest and a 16.5% royalty.

^{3.} Prospects are subject to a phase risk (oil vs gas). Chance of oil has been assessed as 100% for all targets except for the Kuparuk Formation which has been assessed as 70%. Phase risk not applied to the unrisked numbers.

^{4.} The Prospective Resources have not been adjusted for the chance of development. Quantifying the chance of development (COD) requires consideration of both economic and other contingencies, such as legal, regulatory, market access, political, social license, internal and external approvals and commitment to project finance and development timing. As many of these factors are outside the knowledge of LKA they must be used with caution.

^{5.} Refer to slide 3 and the ASX release dated 23 August 2022 for full details with respect to the pre-drill Prospective Resource estimate, associated risking and the Cautionary Statement on page 3

^{6.} Shows constituted by elevated mud gas readings and/or fluorescence / cut.

^{7.} Due to the encouraging results to date in the primary and secondary targets, the Company made the technical decision to TD prior to intersecting the tertiary Kuparuk. The Hickory-1 well will be suspended such that the KUP target can still be drilled and flow tested from the well bore following the flow testing of the upper zones.

SUMMARY OF INITIAL RESULTS AND OBSERVATIONS

Hickory-1 well cased and suspended in preparation for flow test in 2023/2024

1 Shelf Margin Delta (SMD)

- Presence of hydrocarbons evidenced by fluorescence under ultraviolet light in cuttings; noted by both RPS wellsite geologists and Schlumberger mudloggers
- "immediate and streaming" blue-white "cuts" observed when solvent was applied to cuttings and core chips, suggesting there is good sample/reservoir permeability for future hydrocarbon extraction
- Elevated C3-C5 mud gas readings, high resistivity signatures and crossover of neutron density curves

2 Upper Slope Fan System (Upper SFS)

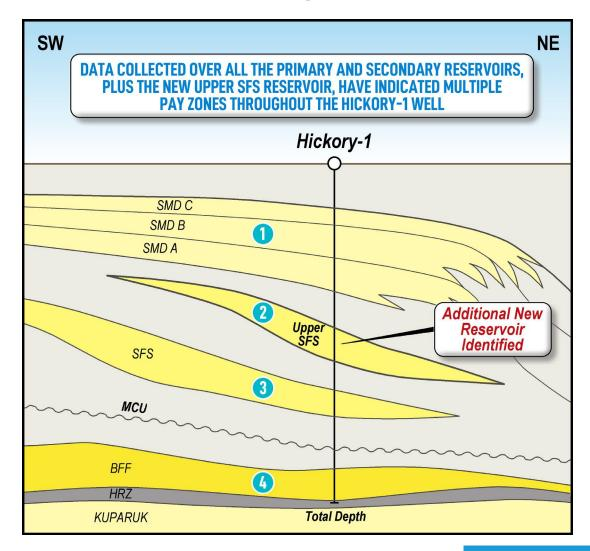
- Newly identified Upper SFS reservoir not previously intersected
- "Immediate very pale yellow greenish and streaming" diffuse "cuts" observed when solvent applied to cuttings and core chips, indicating good permeability
- Significant elevated C3-C5 mud gas reading observed (>15x background gas)
- Visual porosity observed in cuttings with crossover of neutron density curves throughout the interval indicates porous sands with hydrocarbon (oil) response
- When drilling through the Upper SFS, gas "pops" or bubbles were noted in rig tanks, indicative of hydrocarbons evolving from the drilling fluid at surface

3 Lower Slope Fan System (SFS)

- SFS interval 99 gross feet thicker and higher reservoir quality than anticipated pre-drill
- Presence of hydrocarbons evidenced by fluorescence under UV light in cuttings and core chips
- "Cut" observed when solvent was applied to the sample (cuttings and core)
- Elevated C3-C5 mud gas readings, high resistivity signatures and crossover of neutron density curves


Basin Floor Fan (BFF)

- Elevated C3-C5 mud gas readings were observed as well as high resistivity signatures across all sands within BFF zone and crossover of neutron density curves
- Presence of hydrocarbons was evidenced by fluorescence in cuttings
- Consistent resistivity readings of >10 ohms and regular peaks above 14 ohms
- Cleaner interval (lower gamma profile) than recorded in Icewine-1
- Higher average porosity recorded across the BFF interval than anticipated in pre-drill estimates which utilised nearby offset well data



FLOW TESTING OF THE HICKORY-1 WELL SCHEDULED FOR 2023/2024 ALASKAN WINTER SEASON





Planned post well analysis of results and pre-planning for flow testing

Geological Analysis

Including refining the depositional model and thin sections analysis

Geophysical Analysis

 Redefining current interpretations, update AVO analysis +/- seismic inversion to integrate Hickory-1 shear data

Routine and Special Core Analysis

Including porosity and permeability testing

Geochemical Analysis

Including High Resolution Gas Chromatography and mud gas carbon isotope analysis

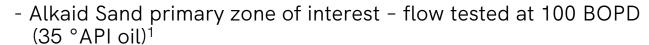
Geomechanical Analysis

Azimuthal rock property analysis including strength testing for stimulation modelling

OFFSET DRILLING RESULTS PROVIDE CONFIDENCE IN FLOW TESTING

Hickory-1 scheduled for flow testing as early as possible in 2023/2024 Alaskan winter season

Alkaid 1 (2015 - vertical well)



Alkaid 2 (2022 - horizontal well)

- The IP30 production rate is calculated at c.505 barrels per day ("BPD") of liquid hydrocarbons ²

Talitha A (2021 - vertical well)



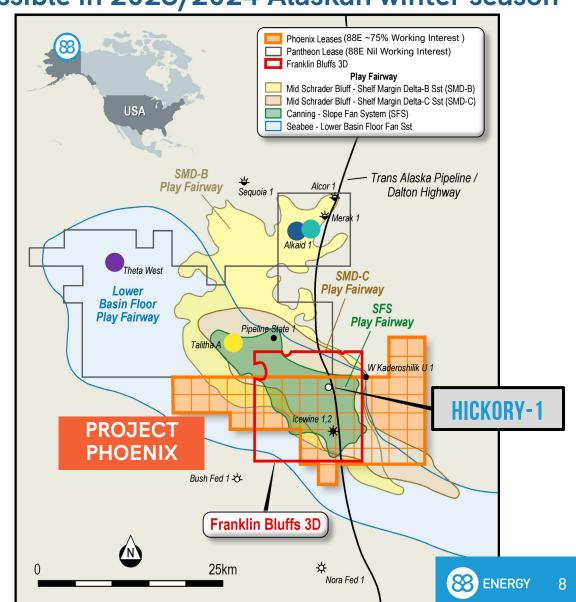
- Productive zones encountered within SMD, SFS, BFF and KUP³
- Light oil flowed from tests of SFS, BFF & KUP at 45, 73 and "up to 100" BOPD³
- SMD flow test disrupted by blockage in wellbore, though oil was reported³

Theta West 1 (2022 - vertical well)

- Flow tested at 57 BOPD from the Lower BFF unit⁴

ZONES COMPARED TO OFFSET WELLS

- 1. https://www.pantheonresources.com/about-pantheon/projects/greater-alkaid
- 2. Pantheon Resources public announcement, 6 March 2023.
- 3. https://www.pantheonresources.com/about-pantheon/projects/talitha
- 4. Pantheon Resources public announcement, 24 March 2022



HICKORY-1 RESULTS COMPARE FAVOURABLY WITH ANALOGUE FIELD

Initial pre-drill expectations met or exceeded with further post well analysis to confirm

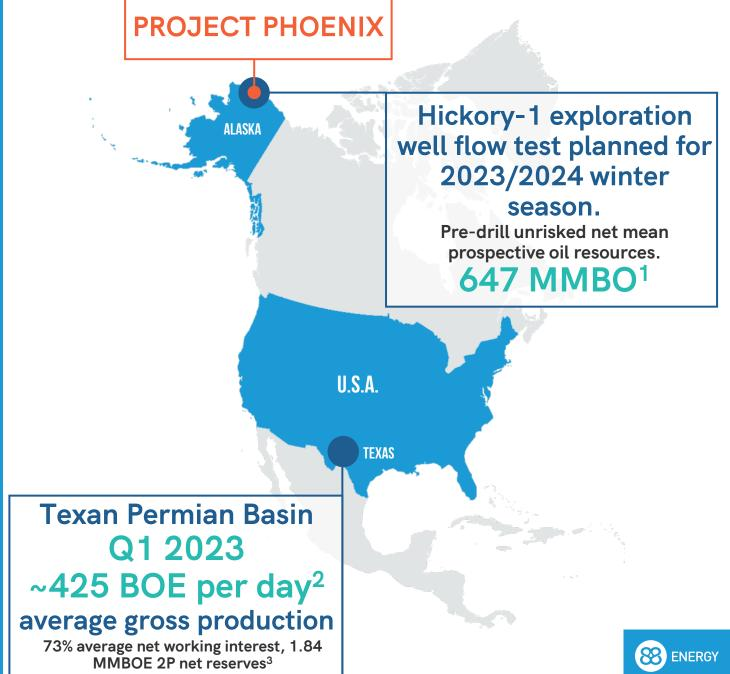
- The producing Codell¹ field is a strong developed analogue delivering robust economics with lower permeability and reservoir thickness
- With thicker reservoir sections and potentially higher permeability, Phoenix has strong potential to deliver higher IP30's, lower decline rates and significantly higher ultimate recoveries
- IP30 >1,000 BOPD and EUR >0.5 MMBO often being achieved at Codell when modern completion and optimal well orientations are utilized

POST WELL TESTING, INCLUDING FLOW TESTING, TO CONFIRM RESERVOIR PROPERTIES

	and the second second second second	
Unit	CODELL SANDSTONE DJ BASIN	PROJECT PHOENIX NORTH SLOPE
	No	No
mD	0.004 - 0.1	0.02 - 0.5
	Sandstone	Sandstone
	No	No
ft	30 - 100	1,000-2,000
ft	20 - 45	> 500
%	8 - 16	7 - 14
%	30 - 50	25 - 50
	İ	
BOPD	500 - 1000	Target 750- 1,500
ММВО	0.3 - 0.6	Target 1 - 2
%/year	60 - 75%	Target 40 - 60%
	7 - 14	Target 6 - 12
	mD ft ft % % BOPD MMBO	No MD No MD 0.004 - 0.1 Sandstone No ft 30 - 100 ft 20 - 45 % 8 - 16 % 30 - 50 BOPD 500 - 1000 MMBO 0.3 - 0.6 %/year 60 - 75%

HIGH IMPACT ALASKAN **EXPLORATION SUPPORTED BY** CONVENTIONAL **TEXAN PRODUCTION ASSETS**

- 1. Please refer to the ASX release dated 23 August 2022 for full details with respect to the Prospective Resource estimate, associated risking and Cautionary Statement on page 3.
- 2. Average gross BOE / day reported by Operator Lonestar I, LLC in Q1 2023 (~70% oil)
- 3. Please refer to the ASX release dated 21 February 2022 for full details with respect to the initial reserves estimates and updated reserves estimates in the 31 December 2023 Annual Report. Refer also to Cautionary Statement on page 3.



PREMIUM EXPLORATION AND DEVELOPMENT EXPOSURE

High impact Alaskan exploration supported by conventional Texan production assets



HIGH IMPACT ALASKAN ACREAGE POSITION



INFRASTRUCTURE-LED EXPLORATION



MODERN HIGH QUALITY 2D AND 3D DATA ANALYSIS



CONTIGUOUS TO MULTI-BILLION
BARREL OIL RESOURCE



PRODUCTION CASHFLOWS
SUPPORT FUTURE ACTIVITIES



ACTIVE ASSESSMENT OF NEW VENTURE OPPOURTUNITIES

CONTACTS



COMPANY:

Managing Director:

Ashley Gilbert

Registered Office:

Ground Floor, 516 Hay St, Subjaco WA 6008

Postal Address:

PO Box 352, Subiaco WA 6904

Telephone: +61 8 9485 0990 Facsimile: +61 8 9321 8990

SHARE REGISTRY:

ASX: Computershare

Investor Services Pty Ltd ASX: 88E

AIM: Computershare

Investor Services Pty Ltd

AIM: 88E

BROKERS:

Australia

Euroz Hartleys Ltd As Corporate Advisor: Mr Dale Bryan + 61 8 9268 2829

United Kingdom

Cenkos Securities Plc As Nominated Adviser and Broker:

Mr Neil McDonald +44 (0)131 220 9771 / +44 (0)207 397 1953 Mr Derrick Lee +44 (0)131 220 9100 / +44 (0)207 397 8900

Investor Relations

Finlay Thomson: +44 (0) 7976 248471

WEBSITE:

www.88energy.com

THIS ANNOUNCEMENT HAS BEEN AUTHORISED BY THE BOARD.